boxercraft America's #1 Spiritwear Source® **Style Embellishment Guide** 2019

Live Copy Update: July 2019 Last Hard Copy Distribution: July 2019 Con• dential File ©2019 Boxercraft

DEFINITIONS

* HPS = High Point Shoulder: the measurement from the top of the highest point of the shoulder of a garment to the top of the logo on the left chest.

FORMAT *Book is color coded by BLUE = TOPS YELLOW = TANKS & DRESSES ORANGE = PANTS PURPLE = SHORTS GREEN = OUTERWEAR PINK = SPECIAL INDIGO = INFANT

*Book is in numerical and alphbetical order by style and category

LOGOS

- * Measurements shown are on left side of garment. Printing can be done on right side and other locations upon request.
- * All logo sizing is "Boxercraft suggested" maximum sizing that we believe will look best.
- * Customer may ask for special sizing but note smaller logos requested will be at customers own risk for print results based on complexity of logo.
- * Anything requested larger than recommended sizing can be done once consulted with production staff and approved by customer.
- * When customers request placement or sizing that is out of standard, production artist must note this on proof under special instructions.
- * Print placements reflected in the style guide are "BOXERCRAFT" suggested placements to achieve optimum look and quality. Customers can request other placements on a garment. The only EXCEPTION is if in the "SPECIAL INSTRUCTIONS" section on the garment page points out a placement that is not capable of being done, then we need to relay that back to the customer.
- * When making special requests for lettering please note lettering is created as one piece of art work, if a customer wants letters to be a uniform size/ individual letters (i.e. ALL LETTERS 4") same size that has to be noted to the art team to create all individual letters per customer.
- * A note saying customer wants (i.e. 4" on top line lettering and 2" on bottom line lettering will be helpful)
- * Proof art pictures given to customers are not actual size please refer to written measurments of artwork when approving.
- * Prints on stretch fabrics will appear smaller on hanger but are actual size when worn.
- * Printing is NOT AVAILABLE across zippers or seams.

CUSTOMER SERVICE

• Please note that on all lettering created for pants and sleeves lettering can be horizontal or stacked.

GREY UNDERLAY

*Art could require a grey underlay dependent upon the garment, garment/color, or art.

TABLE OF CONTENTS

TOPS

D02/YD02	Rally Corduroy Crew
F50/PF50	Ladies Essential Flannel Buttondown
F51/YF51	Men's Essential Flannel Buttondown
FZ03/YFZ03	Fuzzy Fleece Crew
L01/YL01	Cozy Crew
L04	Cozy Contrast Pullover
L06/YL06	Cuddle Boxy Crew
L07/PL07	Cuddle V-Neck Hoodie
L08	Cuddle Cardigan
L12	Cuddle Cowl Pullover
R42	Stadium Cropped Hoodie
T05/YT05	Just For You Crew
T07/YT07	Vintage Tee
T09/YT09	Long Sleeve Vintage Tee
T14/YT14	Pom Pom Jersey
T17/YT17	V-Slub Pom Pom
T18/YT18	Hooded Pom Pom
T19	Vintage Jersey
T23/YT23	Relaxed V-Tee
T24/YT24	Flirty Crew
T27/PT27/YT27	Caged Front Tee
T29	Essential Long Sleeve Tee
T31/PT31	Long Sleeve Cold Shoulder Tee
T32/PT32/YT32	Cold Shoulder Tee
T33	Long Sleeve Snow Heather V-Tee
T34/YT34	Snow Heather V-Tee
T36/YT36	Glory Days Tee
T47/YT47	Ladies Ringer Tee
T49/YT49	Men's Ringer Tee
T52/YT52	Twisted Tee
T53	Moxie Tee
T54/YT54	Arena Tee
T57/YT57	Vintage Cuff Tee
T61	Flowy Scoop Neck Tee
T62/PT62/YT62	Sporty Slub Tee
T65/YT65	Powder Puff Tee
T66/PT66/YT66	Preppy Patch Tee
V03	Rally Lace-up Pullover
V04/YV04	Rally Crew Pullover

TANKS & DRESSES

S101 /YS101	Support Your Team Bra
T48/YT48	Ringer Tank
T51/YT51	Ringer Dress
T56/YT56	Vintage Charm Tank
T59	All-Star Dress
T81/YT81	Tiger Stripe Tank
T83	Sleepy Cover Up
T88/YT88	At Ease Tank
Т89	Margo Tank

PANTS

C16	V.I.P Cotton Pant
F20/YF20	Flannel Pant
F24	Men's Classic Flannel Pant
F60	Tailgate Jogger
J15/YJ15	Margo Pant
K21/YK21	Rally Jogger
K60/YK60	Men's Classic Jogger
L09	Cuddle Jogger
L10	Cuddle Wide Leg Pant
R43/YR43	Ladies Stadium Jogger
R44	Men's Stadium Jogger
S08/YS08	Love 'Em Longer Legging
S16/YS16	Practice Pant
S34/YS34	Practice Capri

SHORTS

C41	V.I.P. Cotton Short
F41/YF41	V.I.P. Short
F42	Ladies Essential Flannel Short
F48	Men's Classic Flannel Boxer
K11/YK11	Rally Short
L11	Cuddle Short
M68	Full Court Mesh Short
P60/YP60	Elite Short
P62/YP62	Velocity Short
R65/YR65	Relay Short
R70/YR70	Men'sStadium Short

OUTERWEAR

D03	Rally Corduroy Quarter Zip Pullover
D04	Rally Corduroy Hoodie
FZ01	Ladies Fuzzy Fleece Pullover
FZ02	Fuzzy Fleece Quarter Zip Pullover
P63	Ladies Stadium Anorak
Q10/YQ10	Sherpa Quarter Zip Pullover
Q11/YQ11	Sherpa Full Zip Vest
Q12/YQ12	Ladies Full Zip Sherpa Jacket
Q13	Men's Full Zip Sherpa Jacket
Q15/YQ15	Sherpa Pullover Hoodie
Q19/YQ19	Sherpa Line Fleece Full Zip Hoodie
Q20	Varsity Sherpa
S89/YS89	Practice Jacket
S95/PS95/YS95	Studio Jacket

INFANT

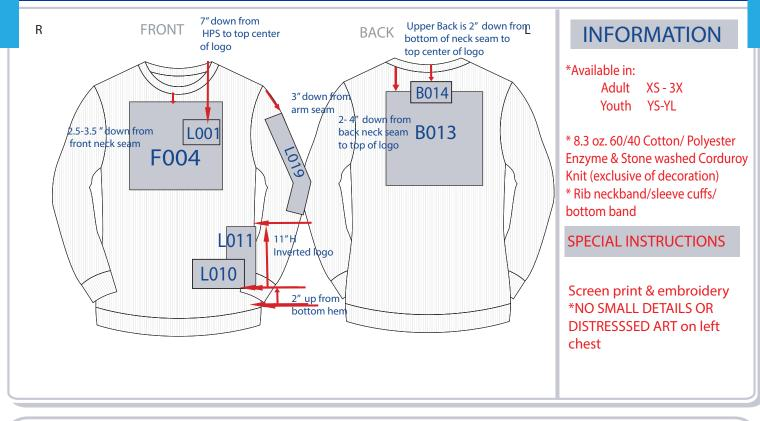
GRB01	Infant Short Sleeve Onesie
GRB02	Infant Long Sleeve Onesie
GRB03	Infant Bib

SPECIAL

FB250	Flannel Blanket
Q21	Sherpa Blanket
U01	Polar Fleece Union Suit

D02/YD02

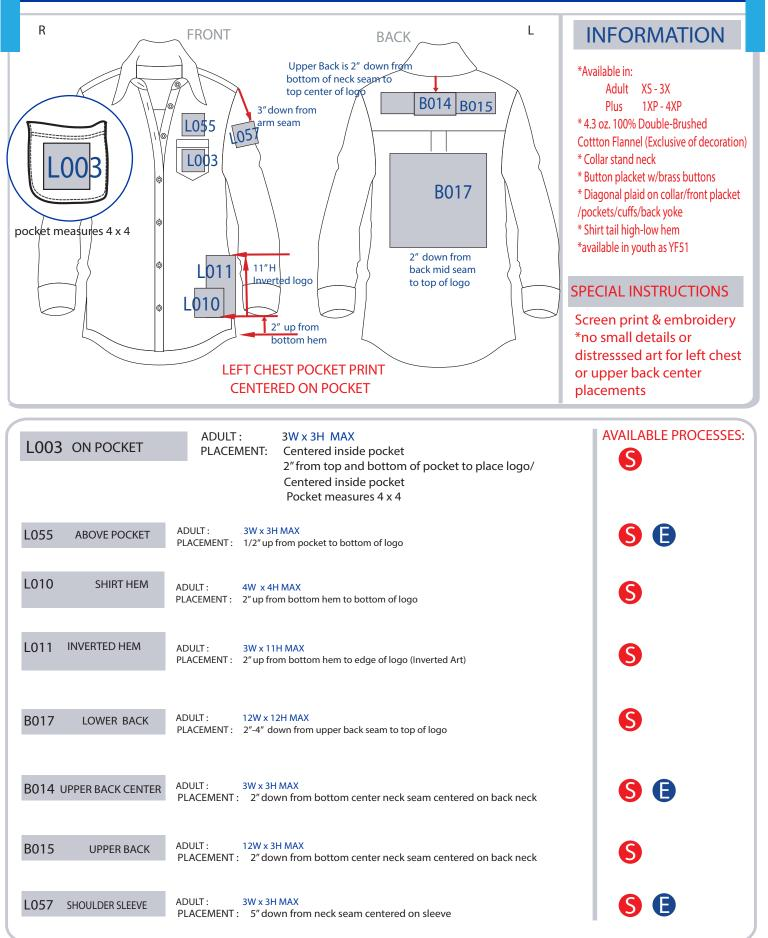
RALLY CORDUROY CREW PULLOVER



F004	FRONT CENTER	ADULT : 12W x 12H MAX PLACEMENT : Centered 2.5" - 3.5" from neck seam to top of logo YOUTH: 10W x 10H MAX	AVAILABLE PROCESSES:
		PLACEMENT: Centered 1.5" - 2.5" from neck seam to top of logo	
L001	LEFT CHEST	ADULT : 3W x 3H MAX PLACEMENT : 7" down from High Point Shoulder point	S B
		YOUTH: 2W x 2H MAX PLACEMENT : 7" down from High Point Shoulder point	
B013	BACK CENTER	ADULT : 14W x 12H MAX PLACEMENT : 2"-4" down from neck seam to top of logo	S
		YOUTH: 12W x 10H MAX PLACEMENT: 2"-4" down from neck seam to top of logo	
B014	UPPER BACK CENTER	ADULT: 3W x 3H MAX PLACEMENT: 2"-4" down from neck seam to top of logo	S B
		YOUTH: 2W x 2H MAX PLACEMENT : 2" down from bottom center neck seam centered on back neck	
L019	FULL SLEEVE	ADULT: 3W x 12H MAX PLACEMENT : 3.5" down from arm seam	S
		YOUTH: 2W x10H MAX PLACEMENT: 2.5" down from arm seam	6
L011		ADULT : 3W x 11H MAX PLACEMENT : 2"-4" down from bottom hem to bottom of logo	
		YOUTH: 2W x 8H MAX	
L010		ADULT : 4W x 4H MAX PLACEMENT : 2" up from bottom hem to bottom of logo	S
		YOUTH: 3W x 3H MAX PLACEMENT: 2" up from bottom hem to bottom of logo	

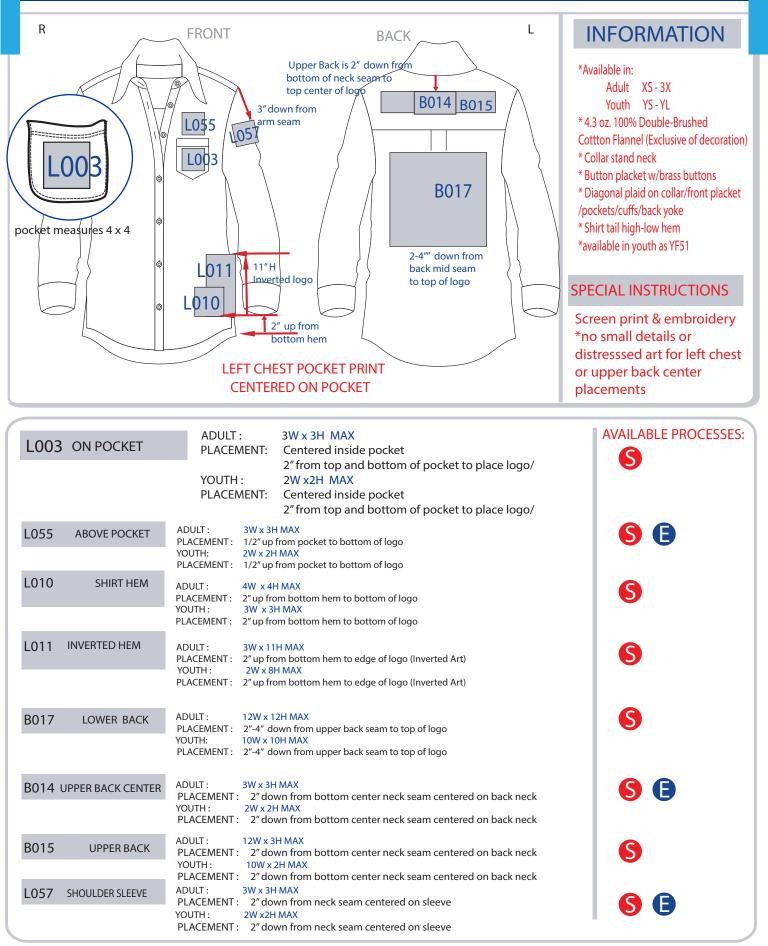
F50/PF50

LADIES ESSENTIAL FLANNEL



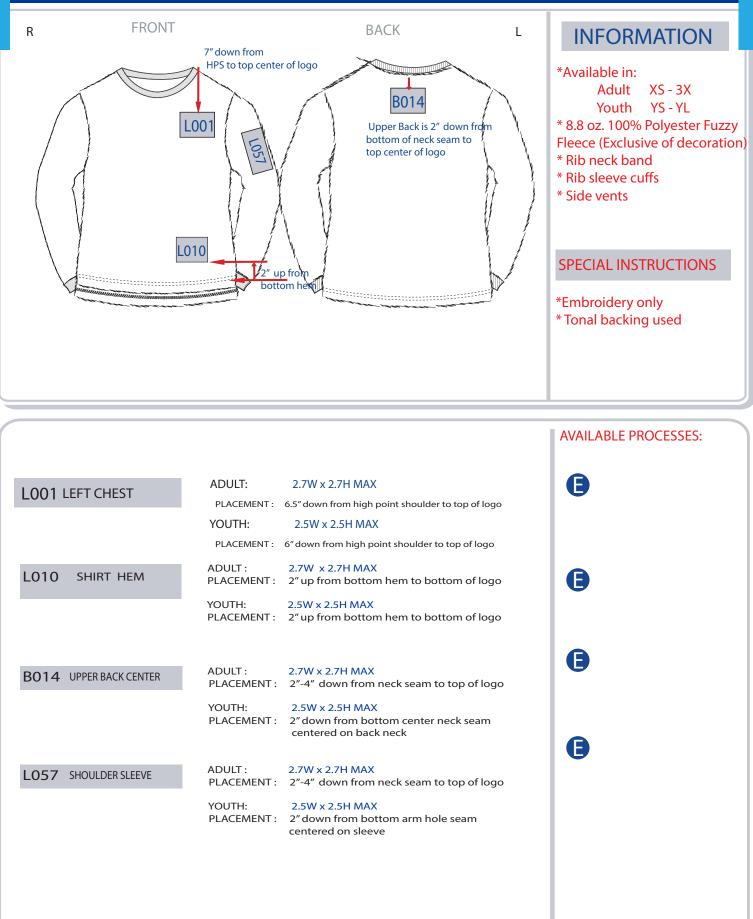
F51/YF51

MENS ESSENTIAL FLANNEL



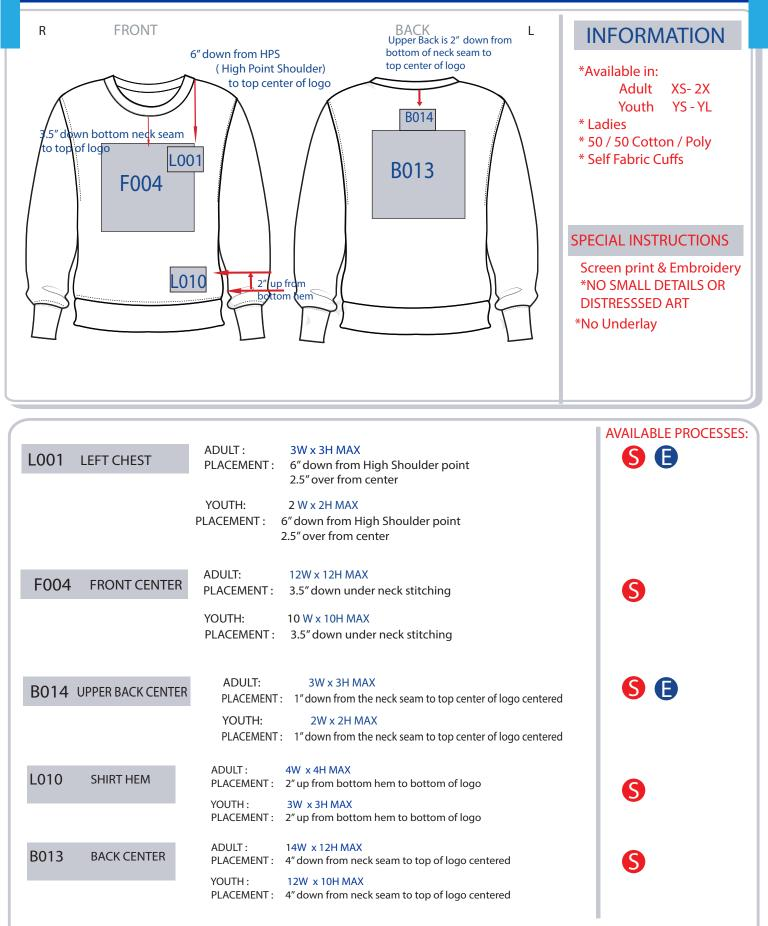
FZ03/YFZ03

FUZZY FLEECE CREW



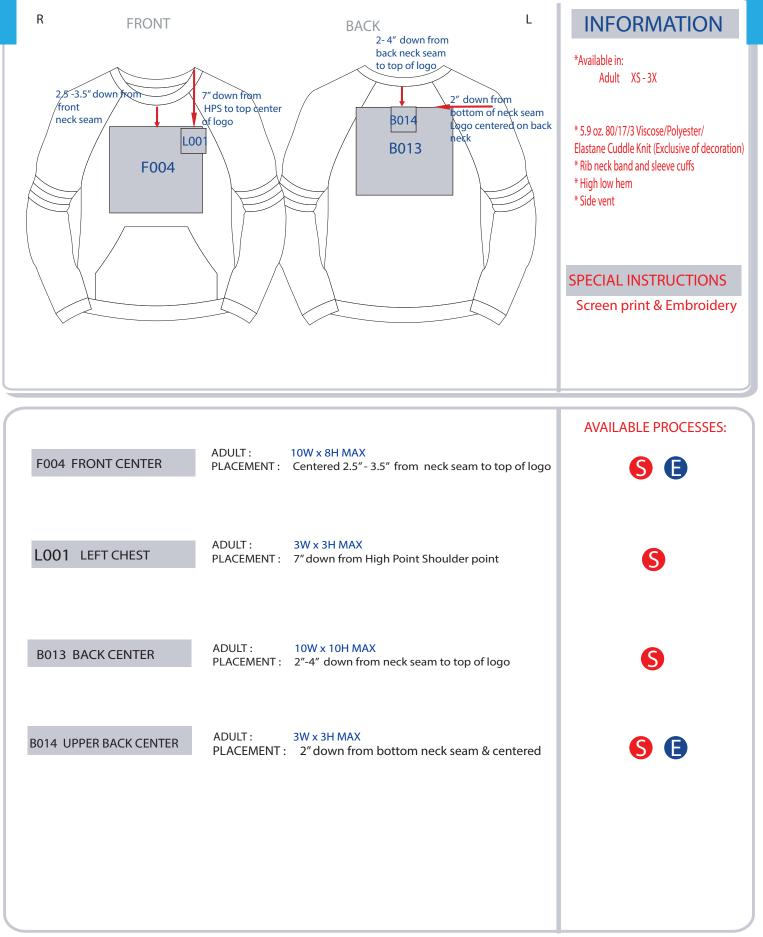
L01 / YL01

COZY CREW



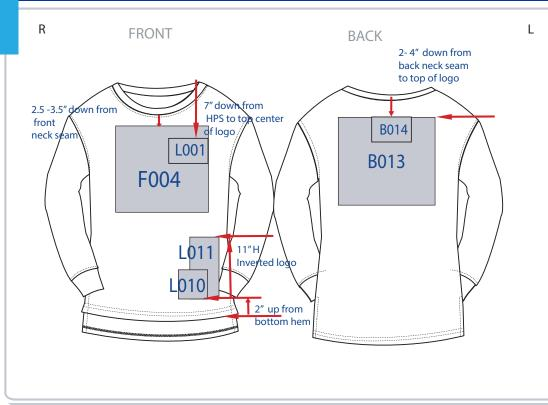
L04

COZY CONTRAST PULLOVER



L06/YL06

CUDDLE BOXY CREW



INFORMATION

*Available in:

Adult XS-3X Youth YS-YL

* 5.9 oz. 80/17/3 Viscose/Polyester/

- Elastane Cuddle Knit (Exclusive of decoration)
- * Rib neck band and sleeve cuffs
- * High low hem
- * Side vent

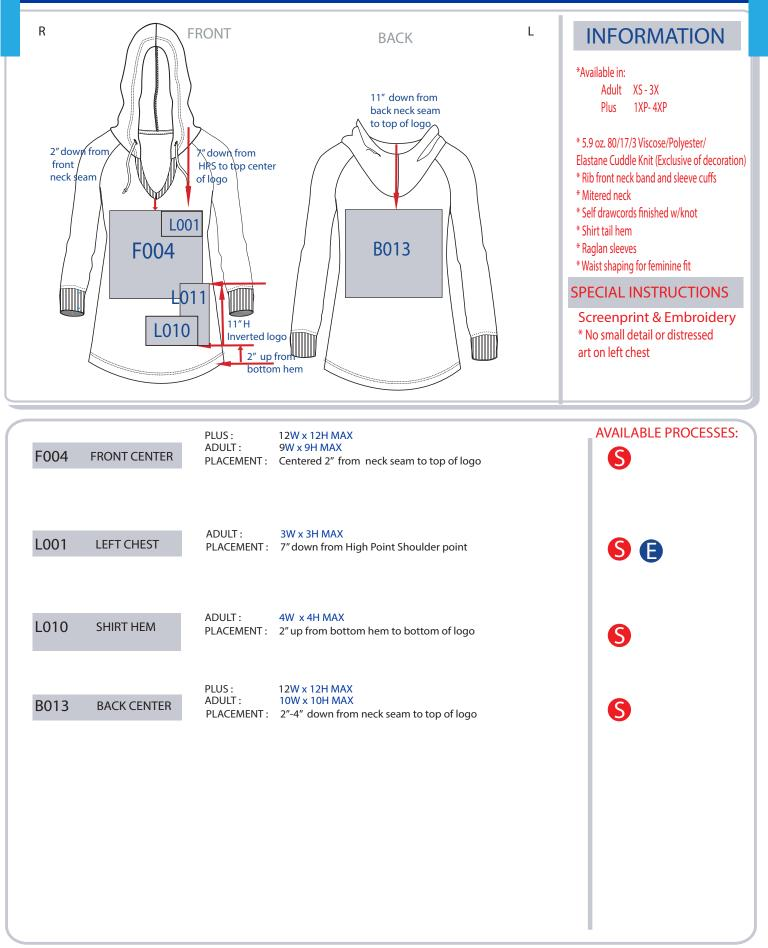
SPECIAL INSTRUCTIONS

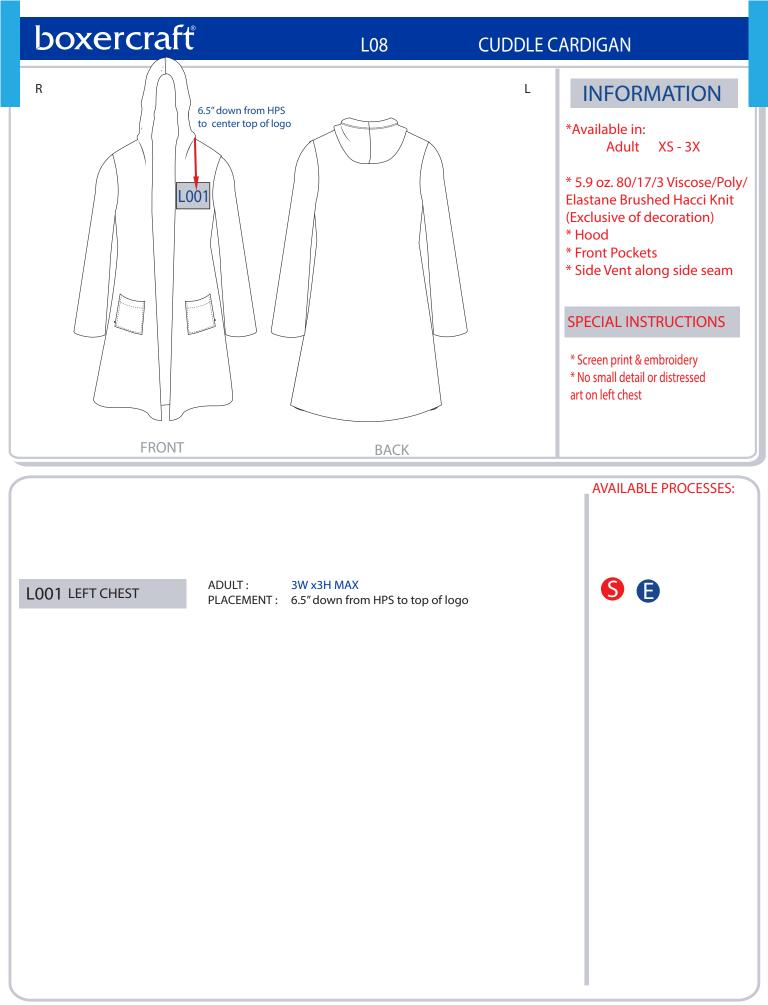
* Screen print & Embroidery * No small detail or distressed art on left chest

			AVAILABLE PROCESSES:
F004	FRONT CENTER	ADULT: 9W x 9H MAX PLACEMENT: Centered 2.5" - 3.5" from neck seam to top of logo	S
		YOUTH: 7W × 7H MAX PLACEMENT : Centered 1.5" - 2.5" from neck seam to top of logo	
L001	LEFT CHEST	ADULT : 3W x 3H MAX PLACEMENT : 7" down from High Point Shoulder point	S B
		YOUTH:2W x 2H MAXPLACEMENT :6" down from High Point Shoulder point	
L010	SHIRT HEM	ADULT : 4W x 4H MAX PLACEMENT : 2" up from bottom hem to bottom of logo	S
		YOUTH:3W x 3H MAXPLACEMENT:2" up from bottom hem to bottom of logo	
B013	BACK CENTER	ADULT : 10W x 10H MAX PLACEMENT : 2"- 4" down from neck seam to top of logo	S
		YOUTH: 8W x 8H MAX PLACEMENT: 2"- 4" down from neck seam to top of logo	
L011	INVERTED HEM	ADULT : 3W x 11H MAX PLACEMENT : 2"- 4" down from bottom hem to bottom of logo	S
		YOUTH:2W x 8H MAXPLACEMENT:2"- 4" down from bottom hem to bottom of logo	
B014	UPPER BACK CENTER	ADULT : 3W x 3H MAX PLACEMENT : 2"- 4" down from neck seam to top of logo	5
		YOUTH:2W x 2H MAXPLACEMENT:2"- 4" down from neck seam to top of logo	
			-

L07/PL07

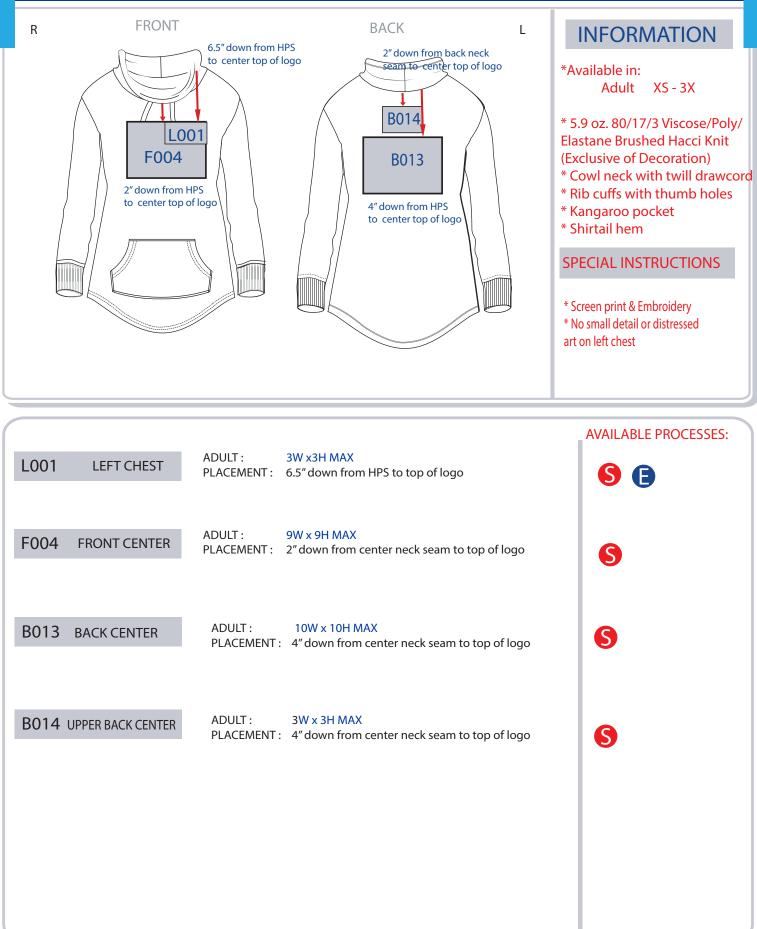
CUDDLE V-NECK HOODIE





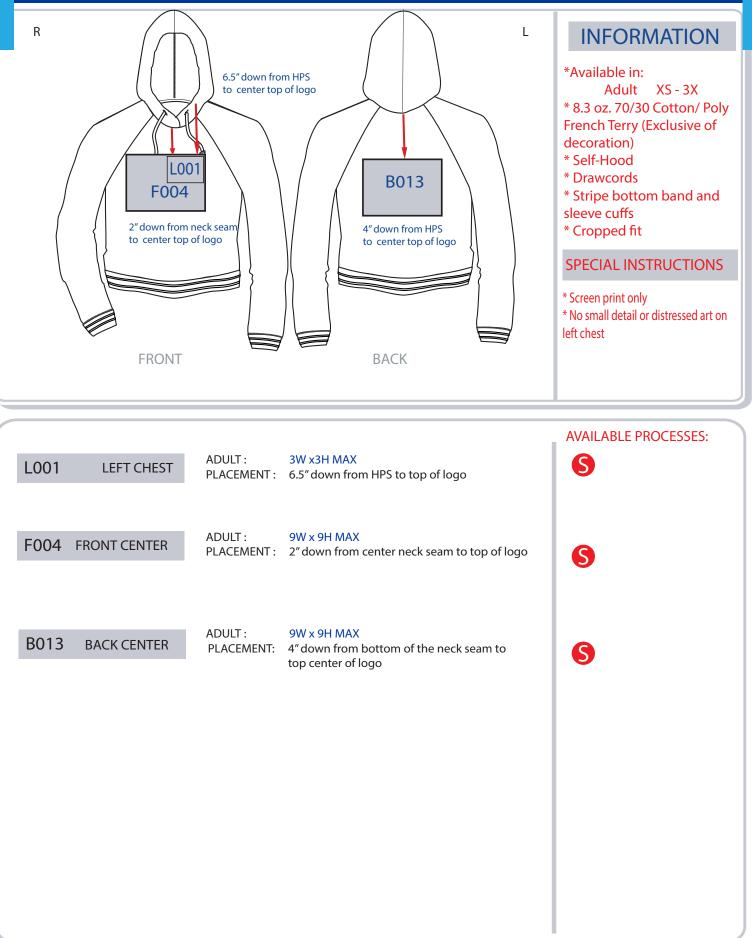
L12

CUDDLE COWL PULLOVER



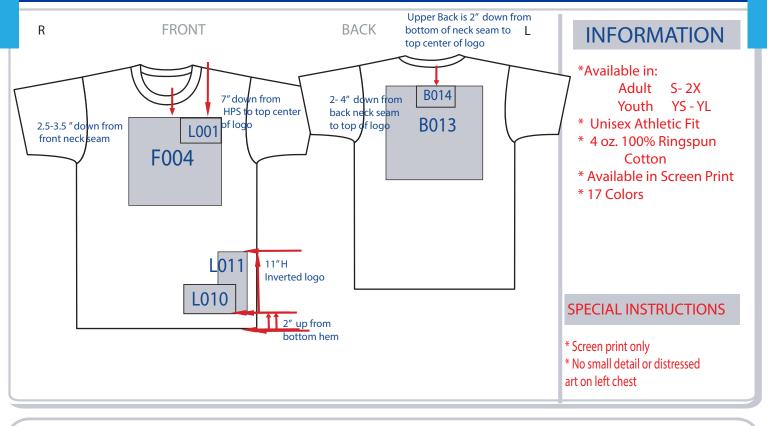
R42

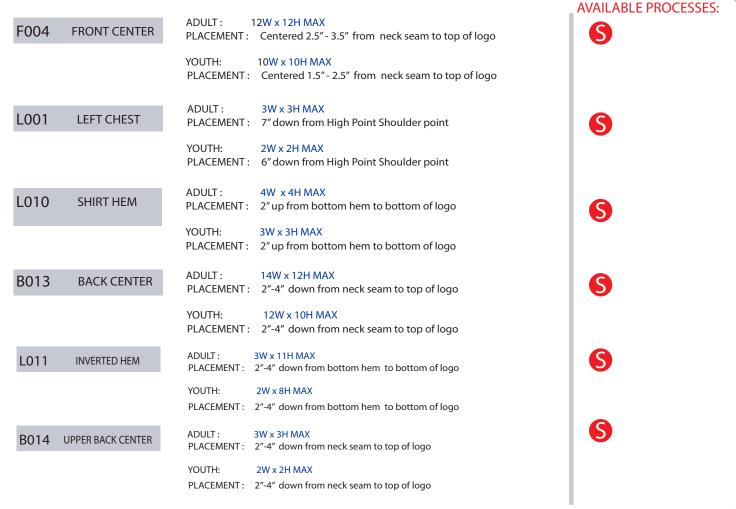
CROPPED STRIPE CUFF HOODIE



T05/YT05


JUST FOR YOU CREW





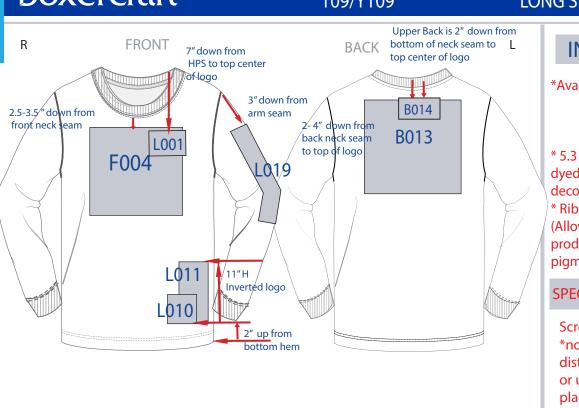
T07/YT07

VINTAGE TEE



		AVAILABLE PROCESSES:
F004 FRONT CENTER	ADULT : 12W x 12H MAX PLACEMENT : Centered 2.5" - 3.5" from neck seam to top of logo	S
	YOUTH: 10W x 10H MAX PLACEMENT: Centered 1.5" - 2.5" from neck seam to top of logo	
L001 LEFT CHEST	ADULT : 3W x 3H MAX PLACEMENT : 7" down from High Point Shoulder point	S
	YOUTH:2W x 2H MAXPLACEMENT:6" down from High Point Shoulder point	
L010 SHIRT HEM	ADULT : 4W x 4H MAX PLACEMENT : 2" up from bottom hem to bottom of logo	5
	YOUTH:3W x 3H MAXPLACEMENT:2" up from bottom hem to bottom of logo	
B013 BACK CENTER	ADULT : 14W x 12H MAX PLACEMENT : 2"-4" down from neck seam to top of logo	6
	YOUTH:12W x 10H MAXPLACEMENT :2"-4" down from neck seam to top of logo	
L011 INVERTED HEM	ADULT : 3W x 11H MAX PLACEMENT : 2"-4" down from bottom hem to bottom of logo	5
	YOUTH:2W x 8H MAXPLACEMENT:2"-4" down from bottom hem to bottom of logo	
B014 UPPER BACK CENTER	ADULT: 3W x 3H MAX PLACEMENT: 2"-4" down from neck seam to top of logo	S
	YOUTH: 2W x 2H MAX	
	PLACEMENT: 2"-4" down from neck seam to top of logo	

T09/YT09



LONG SLEEVE VINTAGE TEE

INFORMATION

*Available in:

Adult XS - 2X YS-YL Youth

* 5.3 Oz. 100% cotton pigment dyed jersey (exclusive of decoration) * Rib neckband and sleeve cuffs

(Allow for color variation in production & washing due to pigment dye for this process)

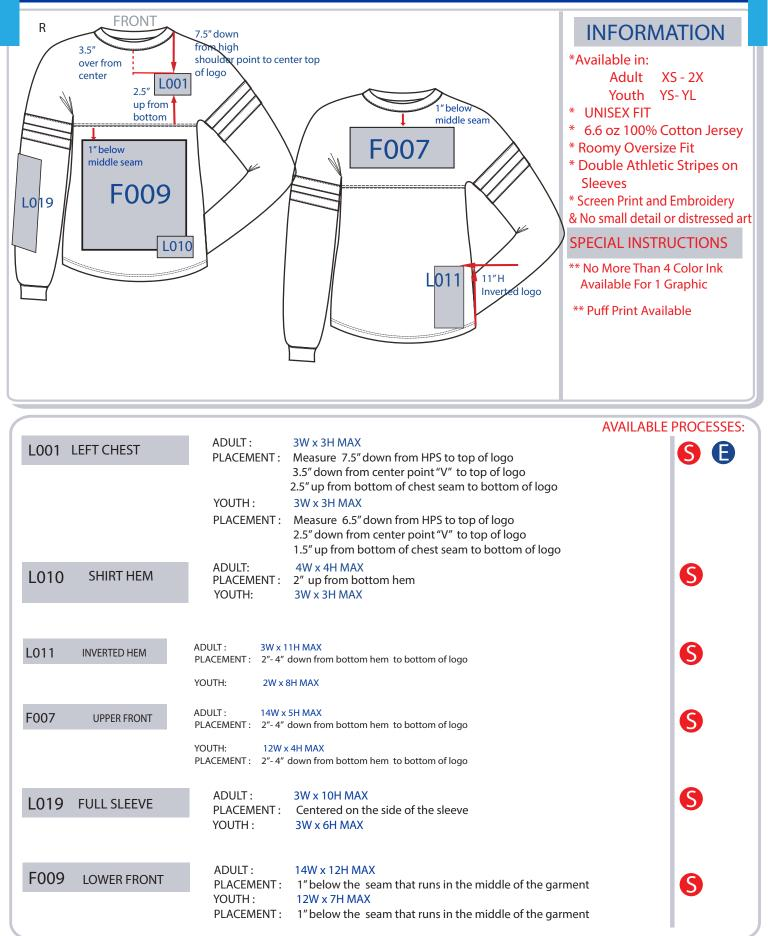
SPECIAL INSTRUCTIONS

Screen print & Embroidery *no small details or distresssed art for left chest or upper back center placements

F004 FRONT CENTER	ADULT : 12W × 12H MAX PLACEMENT : Centered 2.5" - 3.5" from neck seam to top of logo	AVAILABLE PROCESSES:
	YOUTH: 10W x 10H MAX PLACEMENT : Centered 1.5" - 2.5" from neck seam to top of logo	
L001 LEFT CHEST	ADULT : 3W x 3H MAX PLACEMENT : 7" down from High Point Shoulder point	S D
	YOUTH: 2W x 2H MAX PLACEMENT : 6" down from High Point Shoulder point	
L010 SHIRT HEM	ADULT : 4W x 4H MAX PLACEMENT : 2" up from bottom hem to bottom of logo	S
	YOUTH: 3W x 3H MAX PLACEMENT : 2" up from bottom hem to bottom of logo	
L011 LOWER INVERTED HEM	ADULT : 3W x 11H MAX PLACEMENT : 2" up from bottom hem to edge of logo (Inverted Art)	ß
	YOUTH: 2 W x 8H MAX PLACEMENT: 2" up from bottom hem to edge of logo (inverted art)	
B013 BACK CENTER	ADULT : 14W x 12H MAX PLACEMENT : 2"-4" down from neck seam to top of logo	S
	YOUTH: 12W x 10H MAX PLACEMENT : 2"-4" down from neck seam to top of logo	
B014 UPPER BACK CENTER	ADULT : 3W x 3H MAX PLACEMENT : 2"-4" down from neck seam to top of logo	5 5
	YOUTH:2W × 2H MAXPLACEMENT:2" down from bottom center neck seam centered on back neck	
L019 FULL SLEEVE	ADULT: 3W x 12H MAX PLACEMENT : 3.5" down from arm seam	S
	YOUTH: 2W ×10H MAX PLACEMENT: 2.5″ down from arm seam	

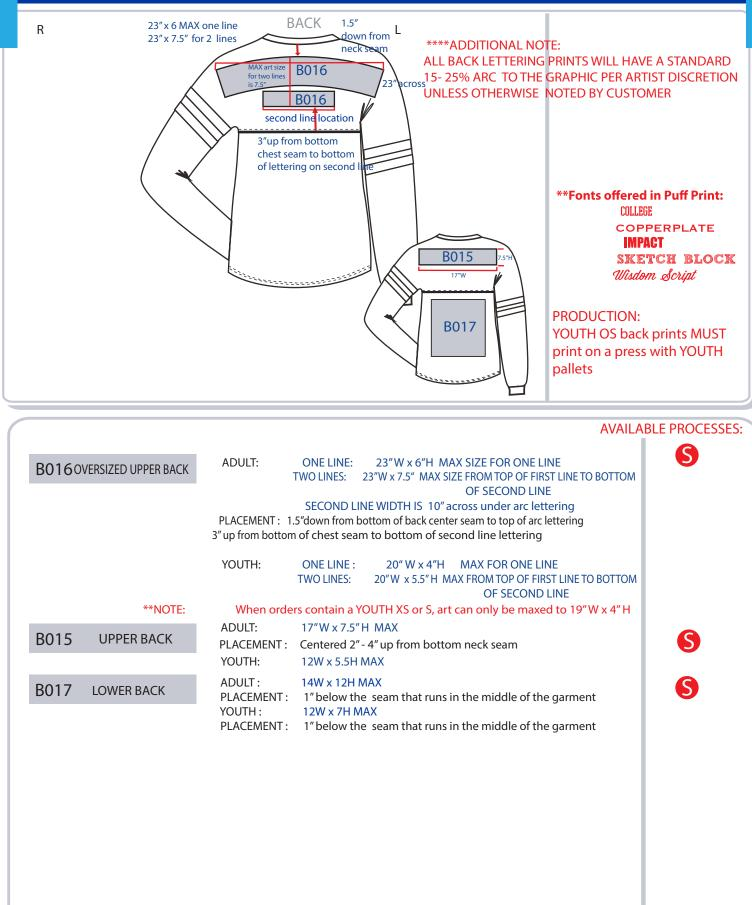
T14/YT14

POM POM JERSEY



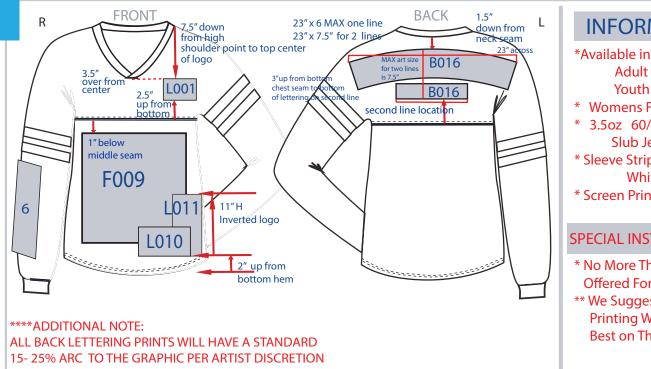
T14/YT14

POM POM JERSEY



T17 / YT17

V-SLUB POM POM



UNLESS OTHERWISE NOTED BY CUSTOMER

INFORMATION

*Available in:

- XS 2X Adult Youth YS-YL
- * Womens Fit / V Neck
- * 3.5oz 60/40 Cotton/ Poly Slub Jersey
- * Sleeve Stripes are Always White
- * Screen Print ONLY

SPECIAL INSTRUCTIONS

- * No More Than 4 Color Ink Offered For 1 Graphic
- ** We Suggest Distress **Printing Will Look Best on This Fabric**

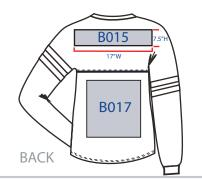
	AVAILABLE PROCESSES
L001 LEFT CHEST	ADULT: 3W x 3H MAX PLACEMENT: Measure 7.5" down from HPS to top of logo 3.5" down from center point "V" to top of logo 2.5" up from bottom of chest seam to bottom of logo
	YOUTH: 3W x 3H MAX
	PLACEMENT : Measure 6.5" down from HPS to top of logo 2.5" down from center point "V" to top of logo 1.5" up from bottom of chest seam to bottom of logo
L010 SHIRT HEM	ADULT: 4W x 4H MAX PLACEMENT : 2" up from bottom hem YOUTH: 3W x 3H MAX PLACEMENT : 2" up from bottom hem
B016 OVERSIZED UPPER BACK	
	SECOND LINE WIDTH IS 10" across under arc lettering PLACEMENT: 1.5"down from bottom of back center seam to top of arc lettering 3" up from bottom of chest seam to bottom of second line lettering
	YOUTH: ONE LINE : 20" W x 4"H MAX FOR ONE LINE TWO LINES: 20" W x 5.5" H MAX FROM TOP OF FIRST LINE TO BOTTOM OF SECOND LINE
	**NOTE: When orders contain a YOUTH XS or S, art can only be maxed to 19"W x 4"H
B015 UPPER BACK	ADULT: 17"W x 7.5" H PLACEMENT : Centered 2" - 4" up from bottom neck seam YOUTH: 12W x 5.5H MAX
F009 LOWERFRONT	ADULT : 14W x 12H MAX
B017 LOWER BACK	PLACEMENT: 1" below the seam that runs in the middle of the garment YOUTH: 12W x 7H MAX PLACEMENT: 1" below the seam that runs in the middle of the garment
L019 FULL SLEEVE	ADULT: 3W x 10H MAX PLACEMENT: Centered on the side of the sleeve YOUTH: 3W x 6H MAX
Canefederatial File @2010 Deverage	

R

T17 / YT17

V-SLUB POM POM

INFORMATION



- * Screen print only * No small detail or distressed art on left chest
- PRODUCTION:

YOUTH OS back prints MUST print on a press with YOUTH pallets

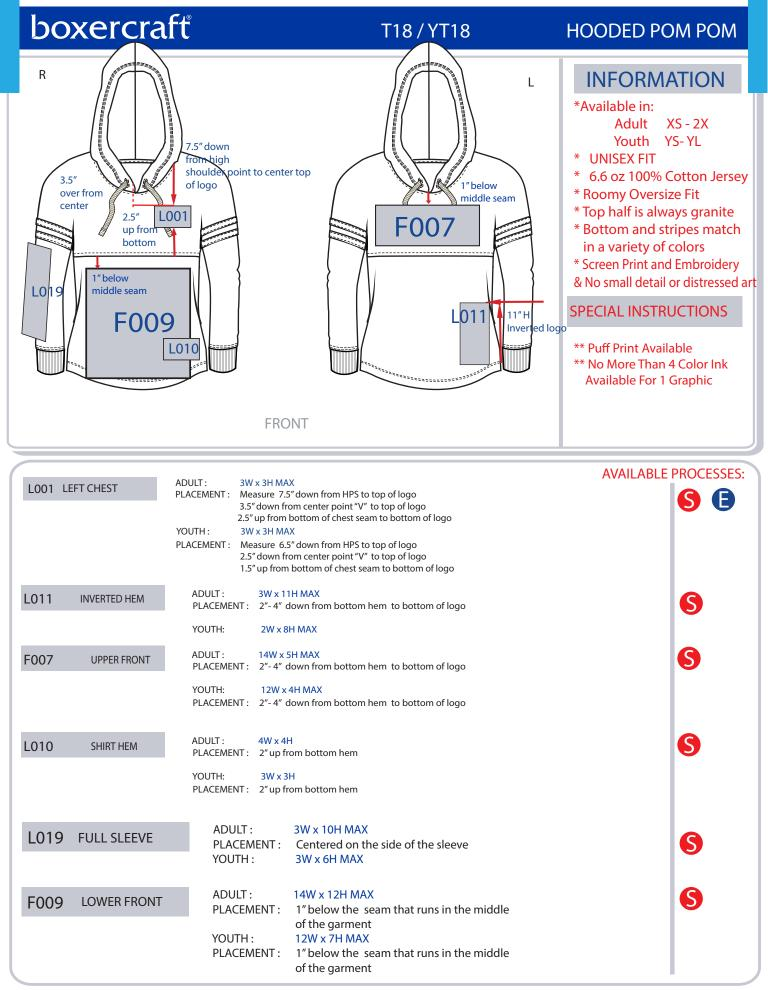
AVAILABLE PROCESSES:

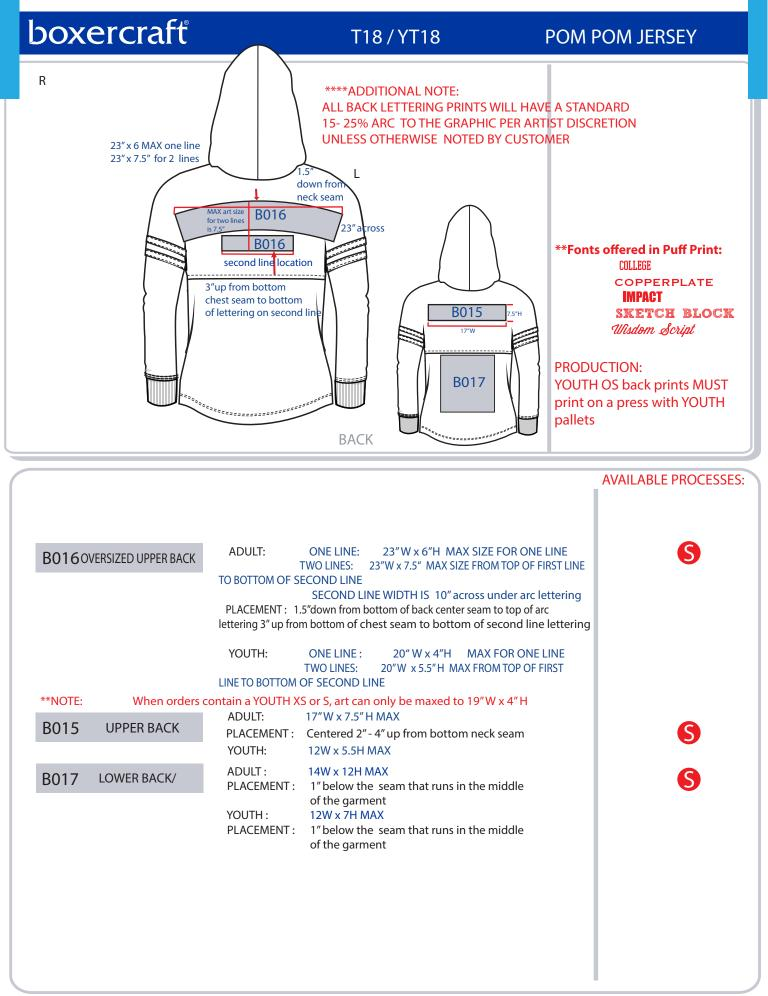
S

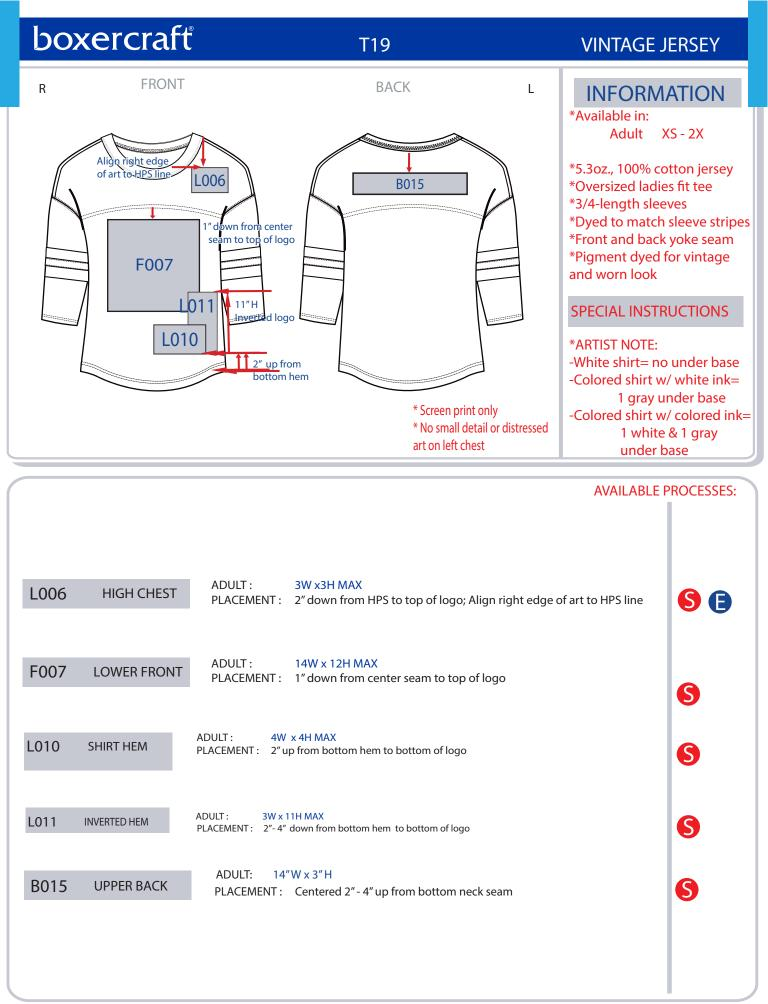
S

L011	INVERTED HEM	ADULT : PLACEMENT :	3W x 11H MAX 2"- 4" down from bottom hem to bottom of logo
		YOUTH: PLACEMENT :	2W x 8H MAX 2"- 4" down from bottom hem to bottom of logo
F007	UPPER FRONT	ADULT : PLACEMENT :	14W x 5H MAX 2"- 4" down from bottom hem to bottom of logo
		YOUTH: PLACEMENT :	12W x 4H MAX 2"- 4" down from bottom hem to bottom of logo

Confidential File ©2016 Boxercraft

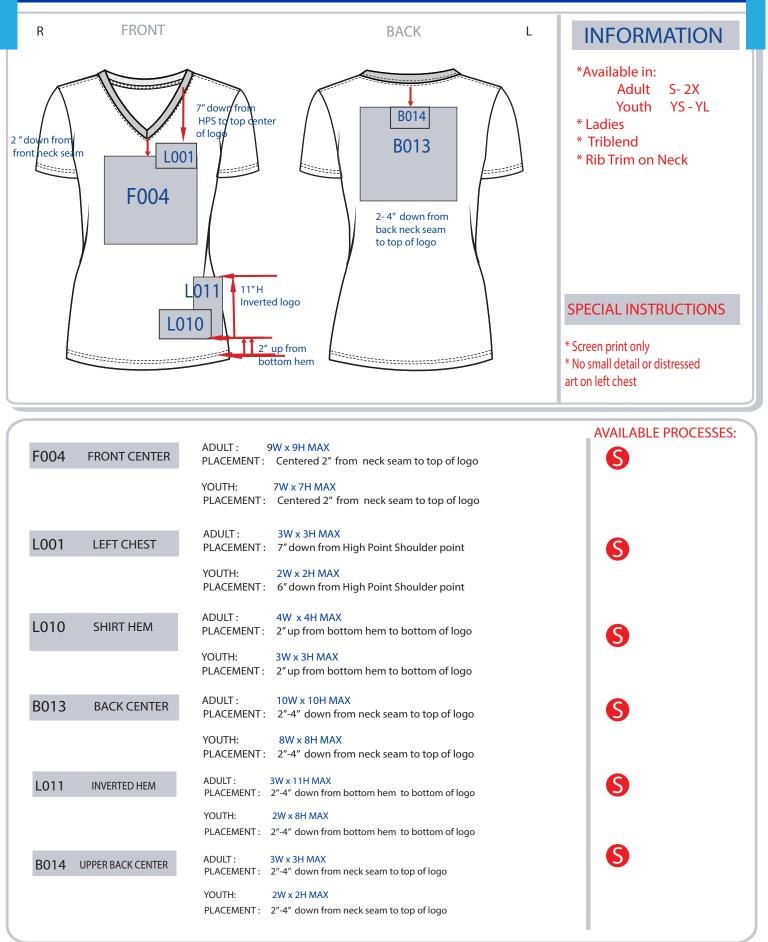







T23 / YT23

RELAXED V-TEE



T24 / YT24

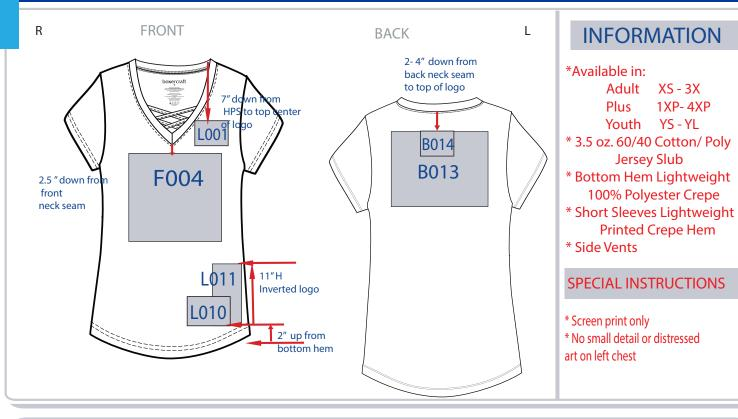
FLIRTY CREW



			AVAILABLE PROCESSES:
F004	FRONT CENTER	ADULT : 9W x 9H MAX PLACEMENT : Centered 2.5"-3.5" down from neck seam to top of logo	S
		YOUTH: 7W x 7H MAX PLACEMENT : Centered 2.5"-3.5" down from neck seam to top of logo	
L001	LEFT CHEST	ADULT : 3W x 3H MAX PLACEMENT : 7" down from High Point Shoulder point	S
		YOUTH: 2W x 2H MAX PLACEMENT : 6" down from High Point Shoulder point	
L010	SHIRT HEM	ADULT : 4W x 4H MAX PLACEMENT : 2" up from bottom hem to bottom of logo	S
		YOUTH:3W x 3H MAXPLACEMENT:2" up from bottom hem to bottom of logo	
B013	BACK CENTER	ADULT : 10W x 10H MAX PLACEMENT : 2"-4" down from neck seam to top of logo	S
		YOUTH: 8W x 8H MAX PLACEMENT: 2"-4" down from neck seam to top of logo	
L011	INVERTED HEM	ADULT : 3W x 11H MAX PLACEMENT : 2"-4" down from bottom hem to bottom of logo	S
		YOUTH:2W x 8H MAXPLACEMENT:2"-4" down from bottom hem to bottom of logo	
B014	UPPER BACK CENTER	ADULT : 3W x 3H MAX PLACEMENT : 2"-4" down from neck seam to top of logo	S
		YOUTH:2W x 2H MAXPLACEMENT :2"-4" down from neck seam to top of logo	

T27/PT27/YT27

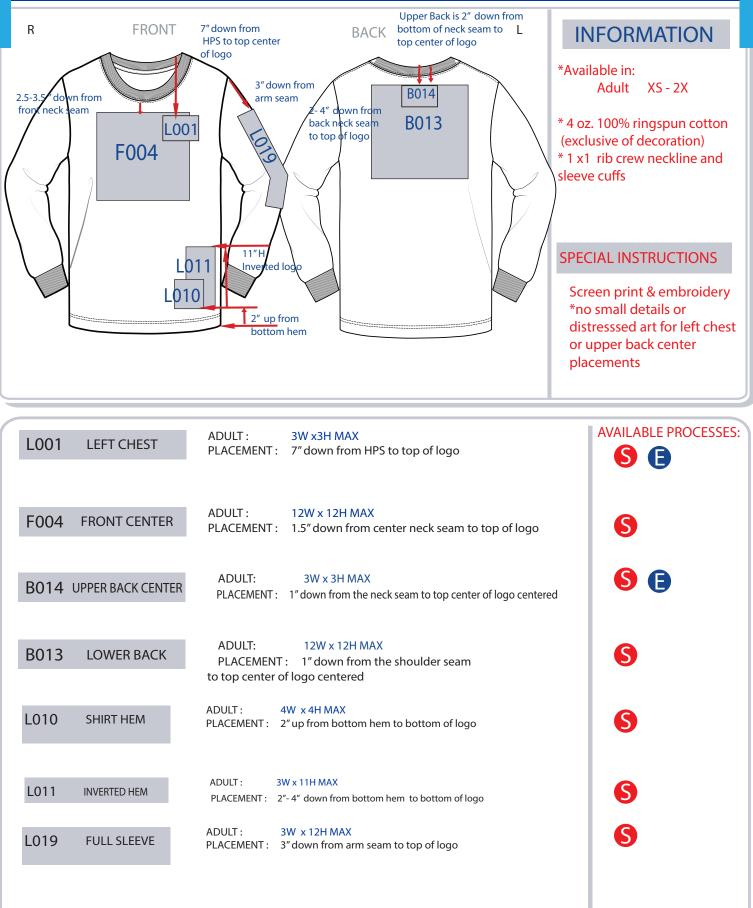
CAGED FRONT TEE



		PLUS : 12W x 12H MAX	AVAILABLE PROCESSES:
F004	FRONT CENTER	ADULT: 9W x 9H MAX PLACEMENT: Centered 2.5" - 3.5" from neck seam to top of logo	AVAILABLE PROCESSES:
		YOUTH: 7W x 7H MAX PLACEMENT : Centered 1.5" - 2.5" from neck seam to top of logo	
L001	LEFT CHEST	ADULT : 3W × 3H MAX PLACEMENT : 7" down from High Point Shoulder point	S
		YOUTH:2W x 2H MAXPLACEMENT :6" down from High Point Shoulder point	
L010	SHIRT HEM	ADULT : 4W x 4H MAX PLACEMENT : 2" up from bottom hem to bottom of logo	6
		YOUTH:3W x 3H MAXPLACEMENT :2" up from bottom hem to bottom of logo	
B013	BACK CENTER	PLUS :12W x 12H MAXADULT :10W x 10H MAXPLACEMENT :2"-4" down from neck seam to top of logo	6
		YOUTH: 8W x 8H MAX PLACEMENT: 2"-4" down from neck seam to top of logo	
L011	INVERTED HEM	ADULT : 3W x 11H MAX PLACEMENT : 2"-4" down from bottom hem to bottom of logo	6
		YOUTH:2W x 8H MAXPLACEMENT:2"-4" down from bottom hem to bottom of logo	
B014	UPPER BACK CENTER	ADULT : 3W x 3H MAX PLACEMENT : 2"-4" down from neck seam to top of logo	6
		YOUTH:2W x 2H MAXPLACEMENT:2"-4" down from neck seam to top of logo	
			· · /

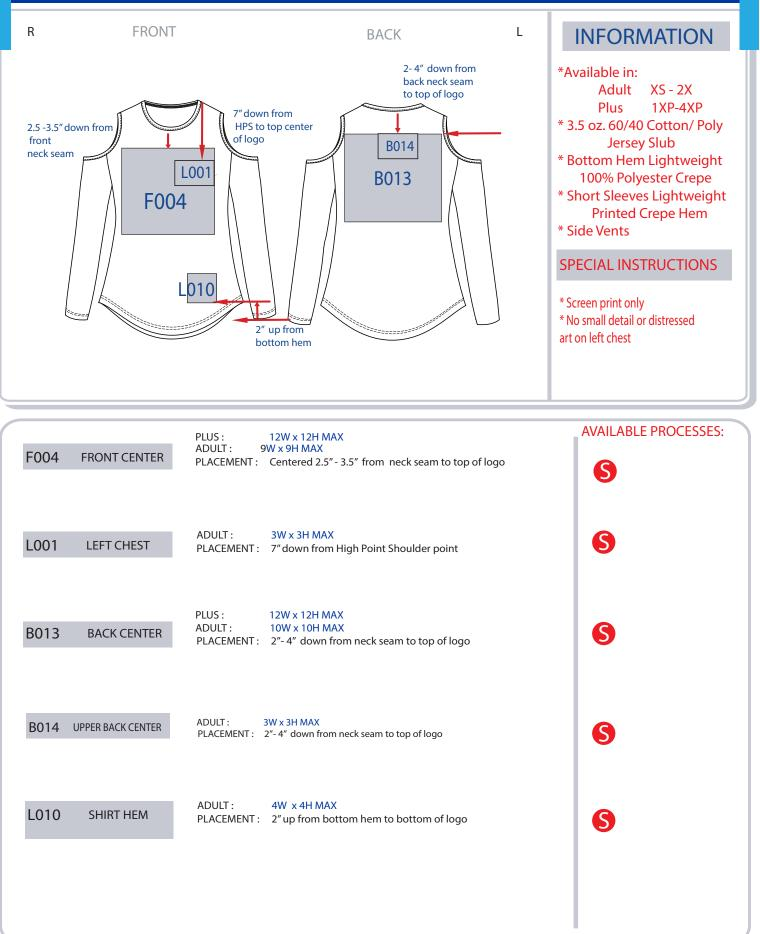
T29

ESSENTIAL LONG SLEEVE TEE



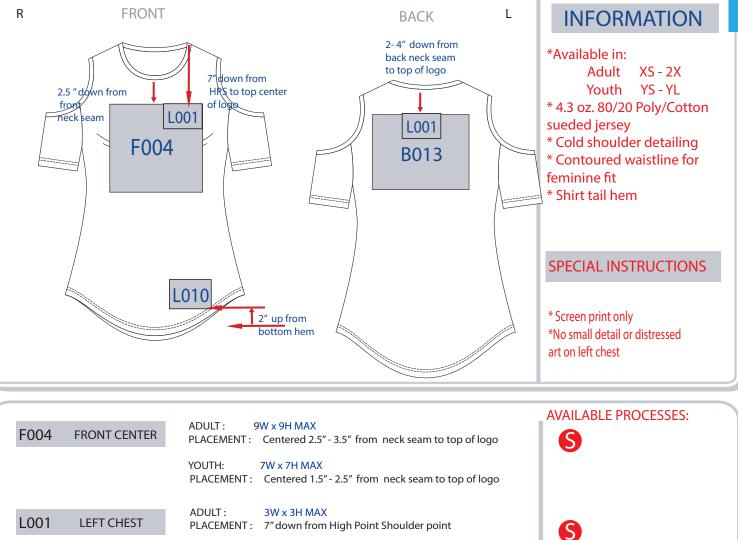
T31/PT31

COLD SHOULDER L/S TEE



T32/YT32

COLD SHOULDER TEE



L001	LEFT CHEST	PLACEMENT :	7" down from High Point Shoulder point
		YOUTH: PLACEMENT :	2W x 2H MAX 6" down from High Point Shoulder point
L010	SHIRT HEM	ADULT : PLACEMENT :	4W x 4H MAX 2" up from bottom hem to bottom of logo
		YOUTH: PLACEMENT :	3W x 3H MAX 2" up from bottom hem to bottom of logo
B013	BACK CENTER	ADULT : PLACEMENT :	10W x 10H MAX 2"-4" down from neck seam to top of logo
		YOUTH: PLACEMENT :	8W x 8H MAX 2"-4" down from neck seam to top of logo
B014	UPPER BACK CENTER		3W x 3H MAX 2″-4″ down from neck seam to top of logo
			2W x 2H MAX 2″-4″ down from neck seam to top of logo

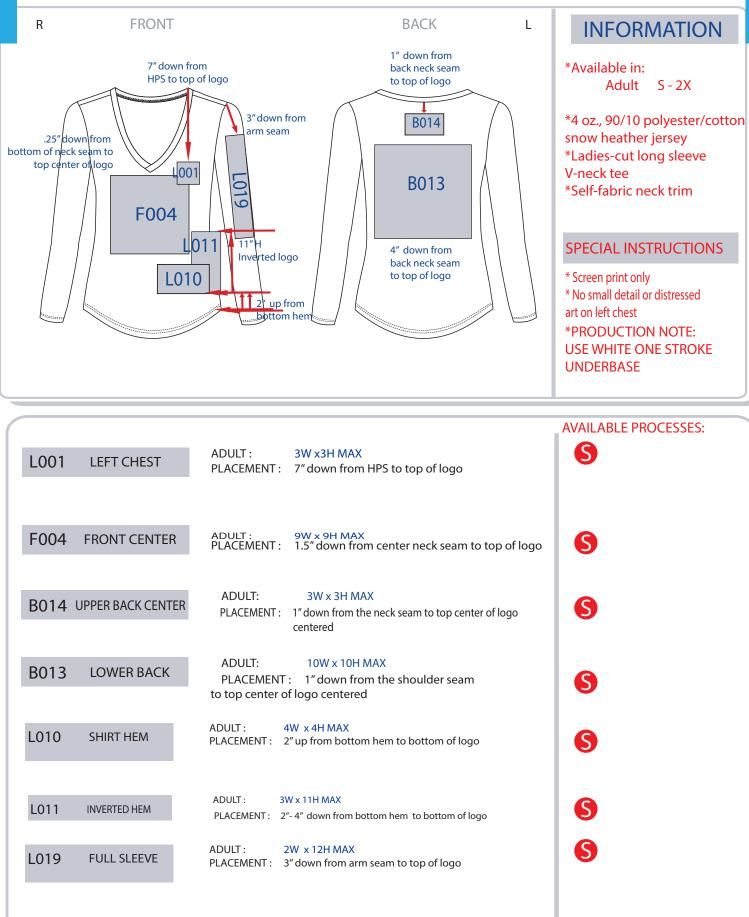
S

S

S

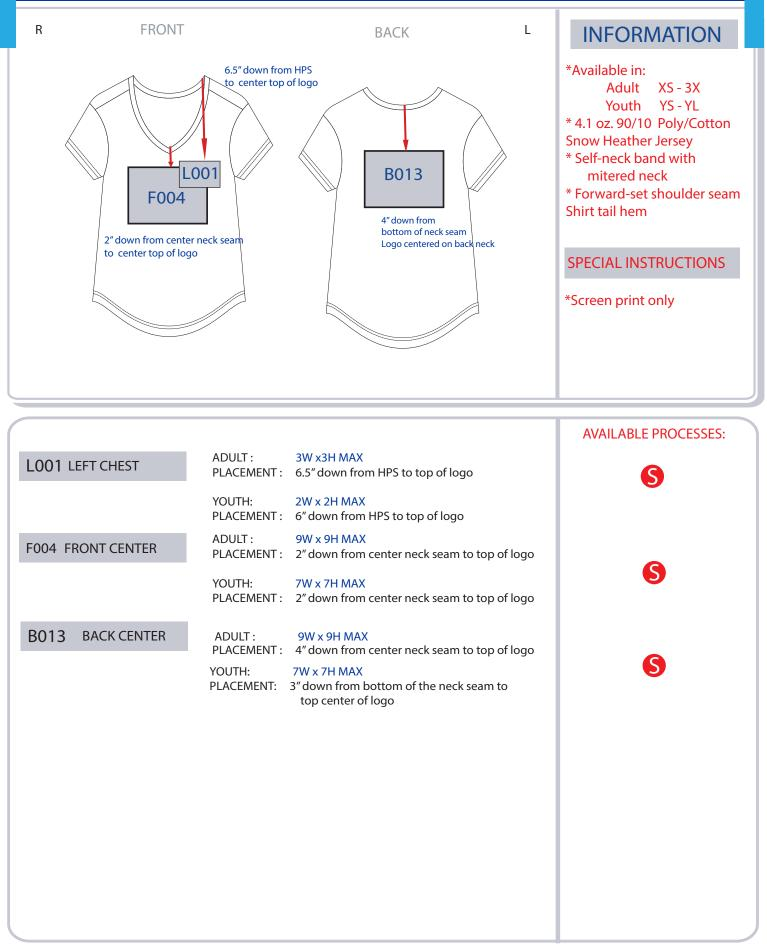
T33

SNOW HEATHER V-TEE



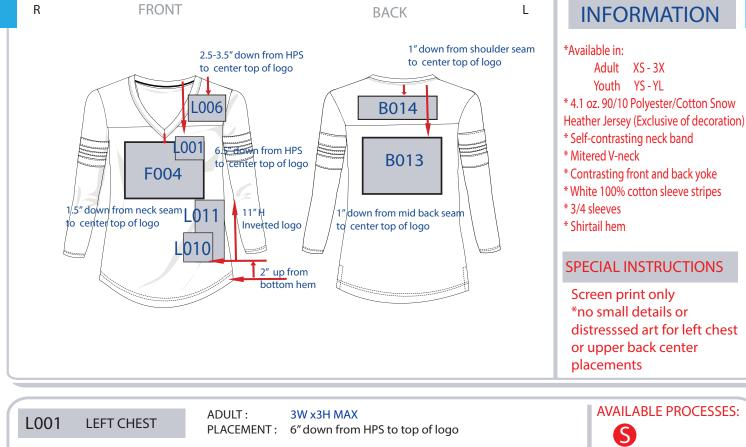
T34/YT34

SNOW HEATHER V-TEE



T36/YT36

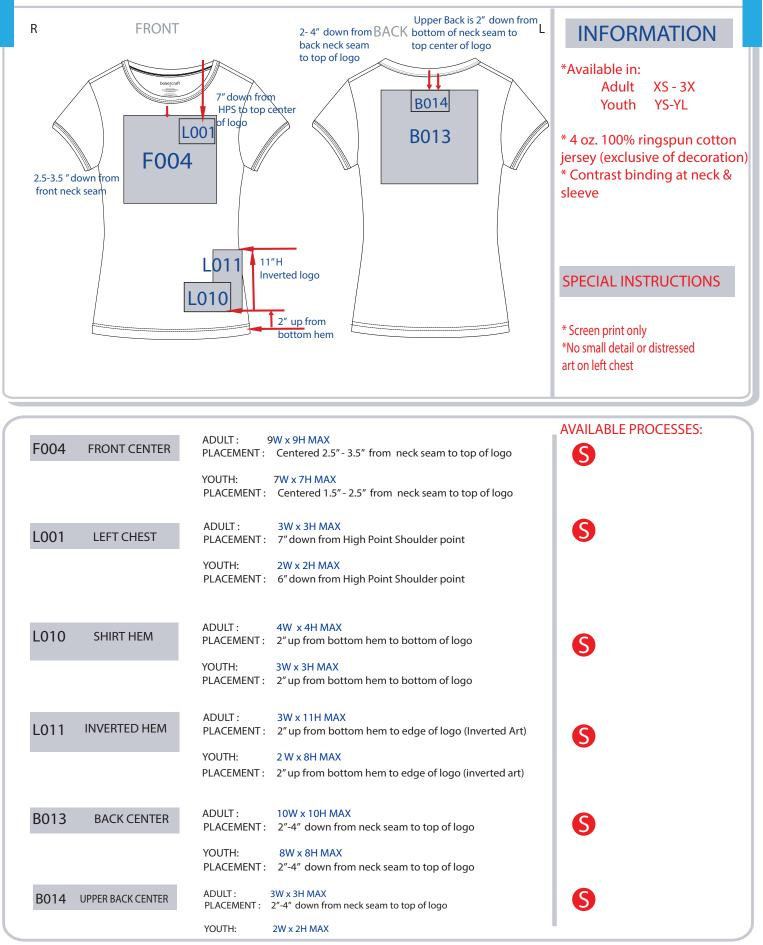
GLORY DAYS TEE



L001 LEFT CHEST	PLACEMENT: 6" down from HPS to top of logo	2
	YOUTH: 2W x2H MAX PLACEMENT : 6" down from HPS to top of logo	
F004 FRONT CENTER	ADULT :12W x 12H MAXPLACEMENT :1.5" down from center neck seam to top of logo	S
	YOUTH: 10W x 10H MAX PLACEMENT: 1.5" down from center neck seam to top of logo	
B014 UPPER BACK CENTER	ADULT: 12W x 3H MAX PLACEMENT: 1" down from the neck seam to top center of logo centered YOUTH: 10W x 2H MAX	S
	PLACEMENT: 1" down from the neck seam to top center of logo centered	
B013 LOWER BACK	ADULT: 12W x 12H MAX PLACEMENT : 1" down from the shoulder seam	S
	to top center of logo centered YOUTH: 10W x 10H MAX PLACEMENT: 1" down from the shoulder seam to top center of logo centered	
L006 HIGH LEFT CHEST	ADULT : 2W x2H MAX PLACEMENT : 2.5" - 3.5" down from HPS to top of logo	S
	YOUTH:1.5W x1.5H MAXPLACEMENT:2.5" - 3.5" down from HPS to top of logo	
L010 SHIRT HEM	ADULT : 4W x 4H MAX PLACEMENT : 2" up from bottom hem to bottom of logo	S
	YOUTH:3W x 3H MAXPLACEMENT:2" up from bottom hem to bottom of logo	-
L011 INVERTED HEM	ADULT:3W x 11H MAXPLACEMENT:2"- 4" down from bottom hem to bottom of logo	S
	YOUTH:2W x 8H MAXPLACEMENT:2"- 4" down from bottom hem to bottom of logo	

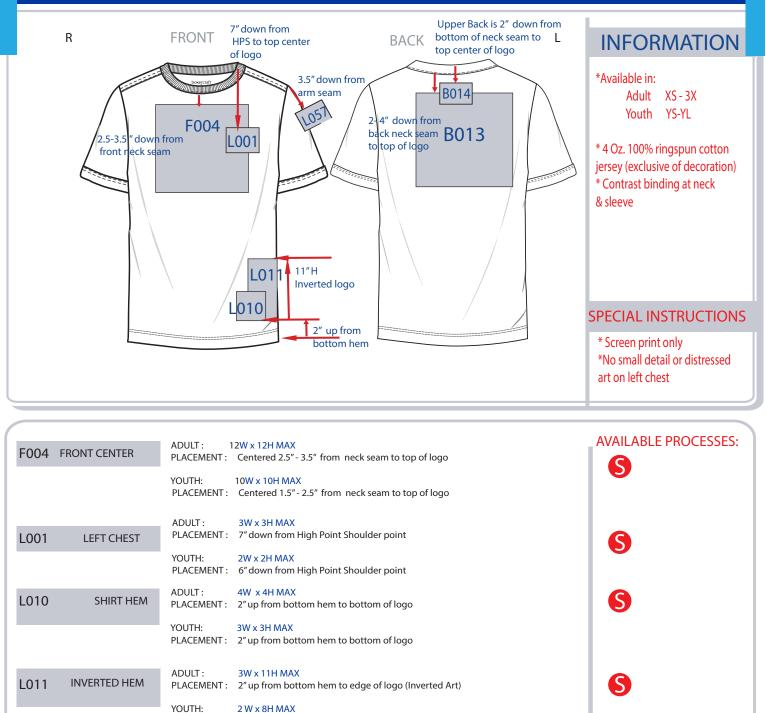
T47/YT47

LADIES RINGER TEE



T49/YT49

MEN'S RINGER TEE



ADULT : 14W x 12H MAX B013 **BACK CENTER** PLACEMENT: 2"-4" down from neck seam to top of logo YOUTH: 12W x 10H MAX PLACEMENT: 2"-4" down from neck seam to top of logo ADULT : 3W x 3H MAX B014 UPPER BACK CENTER PLACEMENT: 2"-4" down from neck seam to top of logo YOUTH: 2W x 2H MAX PLACEMENT: 2" down from bottom center neck seam centered on back neck ADULT: 3W x 3H MAX L057 SHOULDER SLEEVE PLACEMENT: 3.5" down from arm seam YOUTH: 2W x2H MAX PLACEMENT: 2.5" down from arm seam

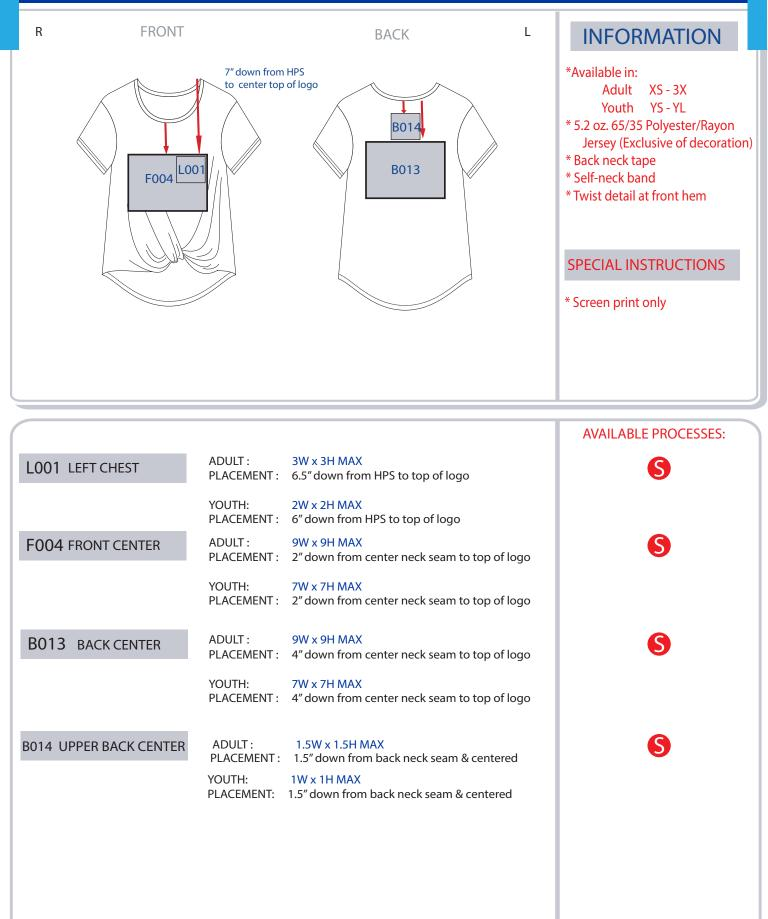
PLACEMENT: 2" up from bottom hem to edge of logo (inverted art)

S

S

T52/YT52

TWISTED TEE



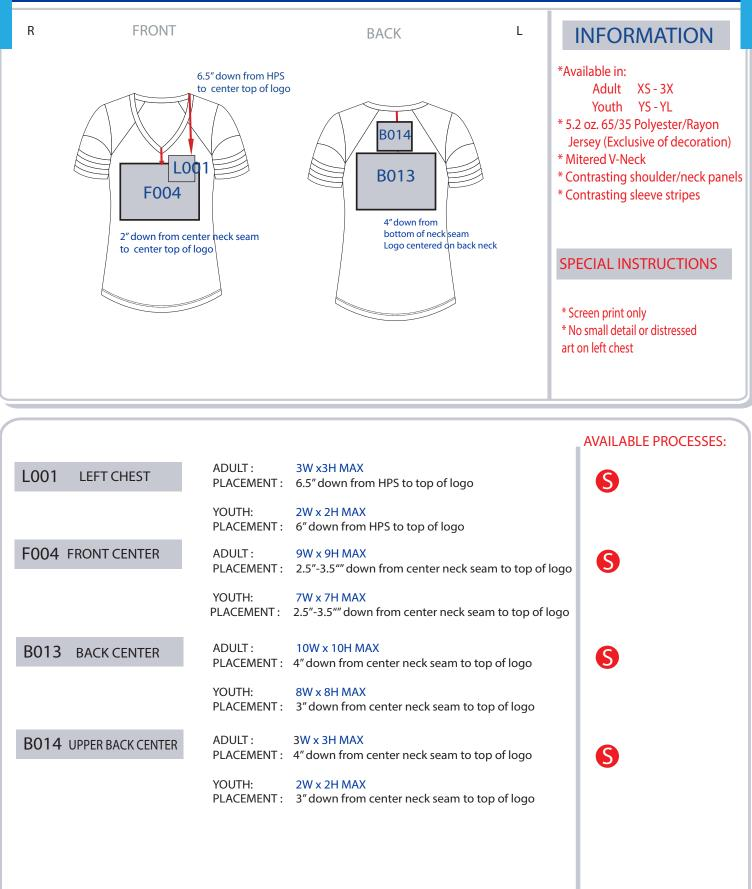
T53

MOXIE TEE

R FRONT	BACK L	INFORMATION
2" down from HPS to center top of log 004 004 004	4" down from HPS to center top of logo	*Available in: Adult XS - 3X * 5.2 oz. 65/35 Polyester/Rayon Jersey (Exclusive of decoration) * Self-neck binding * Open neck detail at neck * Mitered V-Neck * Shirt tail hem SPECIAL INSTRUCTIONS * Screen print only * No small detail or distressed art on left chest
		AVAILABLE PROCESSES:
L001 LEFT CHEST	ADULT : 3W x3H MAX PLACEMENT : 6.5" down from HPS to top of logo	S
F004 FRONT CENTER	ADULT: 9W x 9H MAX PLACEMENT: 2.5"-3.5"" down from center neck seam to top of	ogo S
B013 BACK CENTER	ADULT : 10W x 10H MAX PLACEMENT : 4" down from center neck seam to top of logo	6
B014 UPPER BACK CENTER	ADULT : 3W x 3H MAX PLACEMENT : 4" down from center neck seam to top of logo	S
L010 SHIRT HEM	ADULT: 4W x 4H MAX PLACEMENT: 2" up from bottom hem to bottom of logo	S
		I

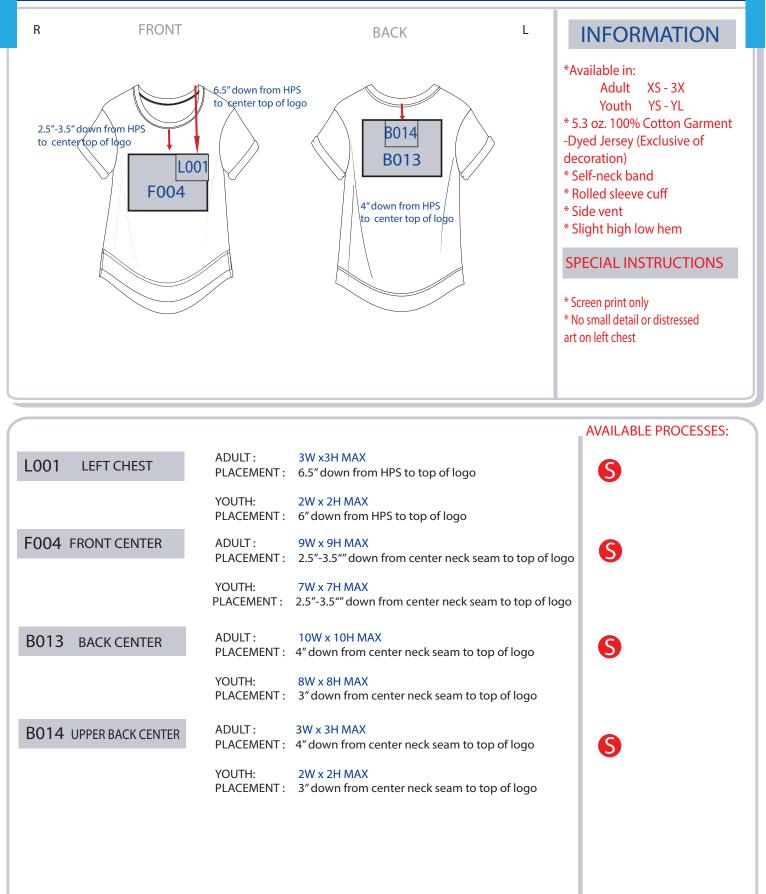
T54/YT54

ARENA TEE



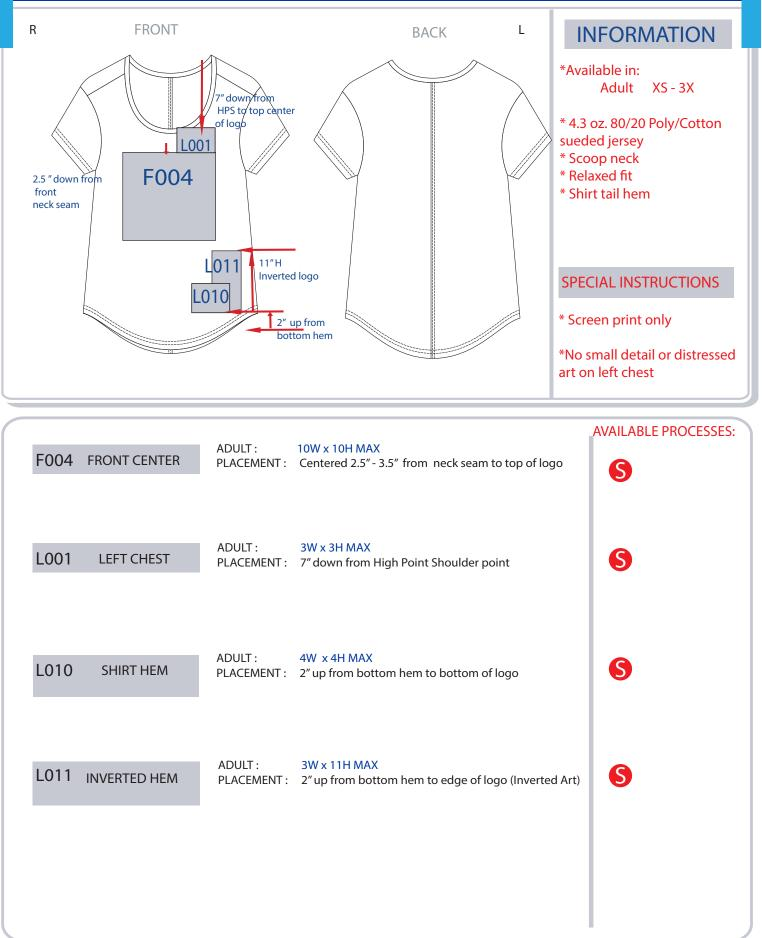
T57/YT57

VINTAGE CUFF TEE



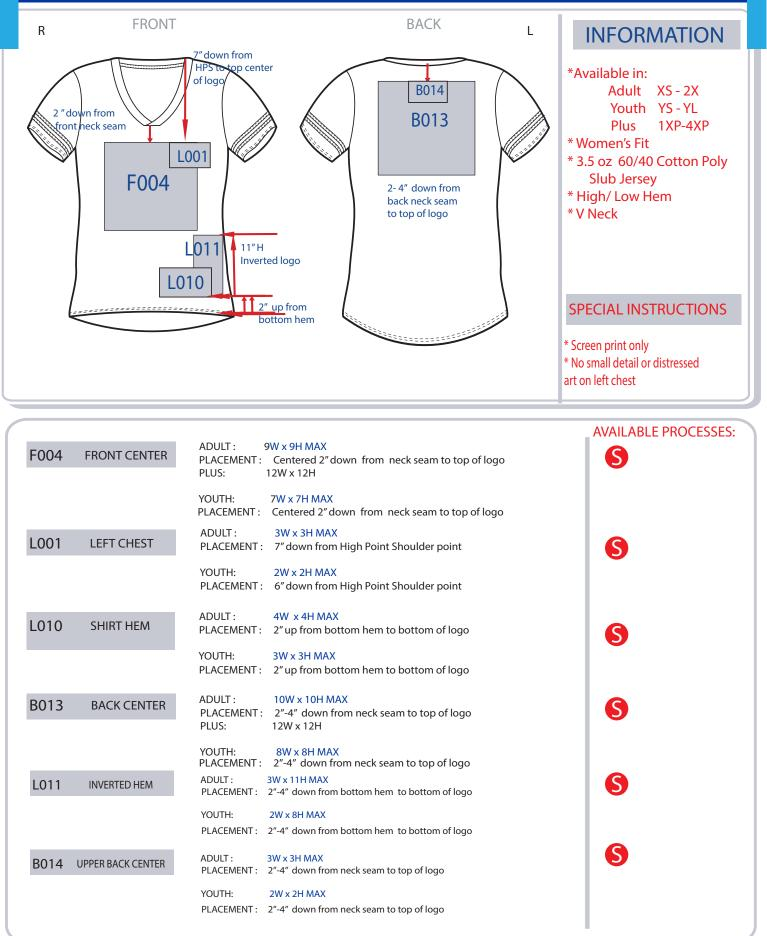
T61

FLOWY SCOOP NECK TEE



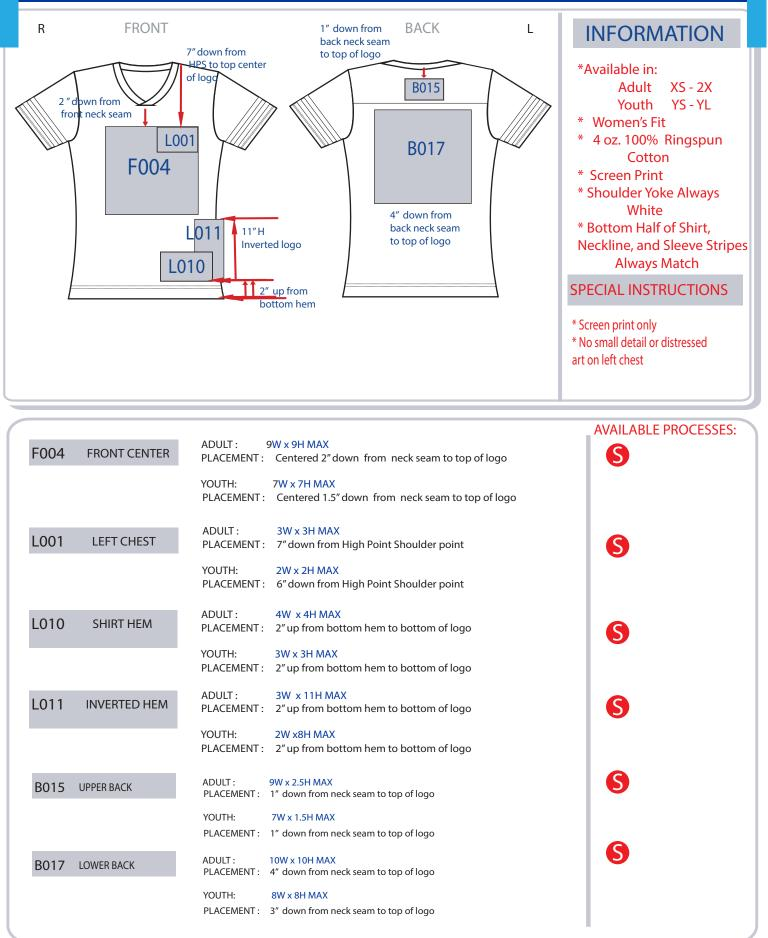
T62 /PT62/YT62

SPORTY SLUB TEE



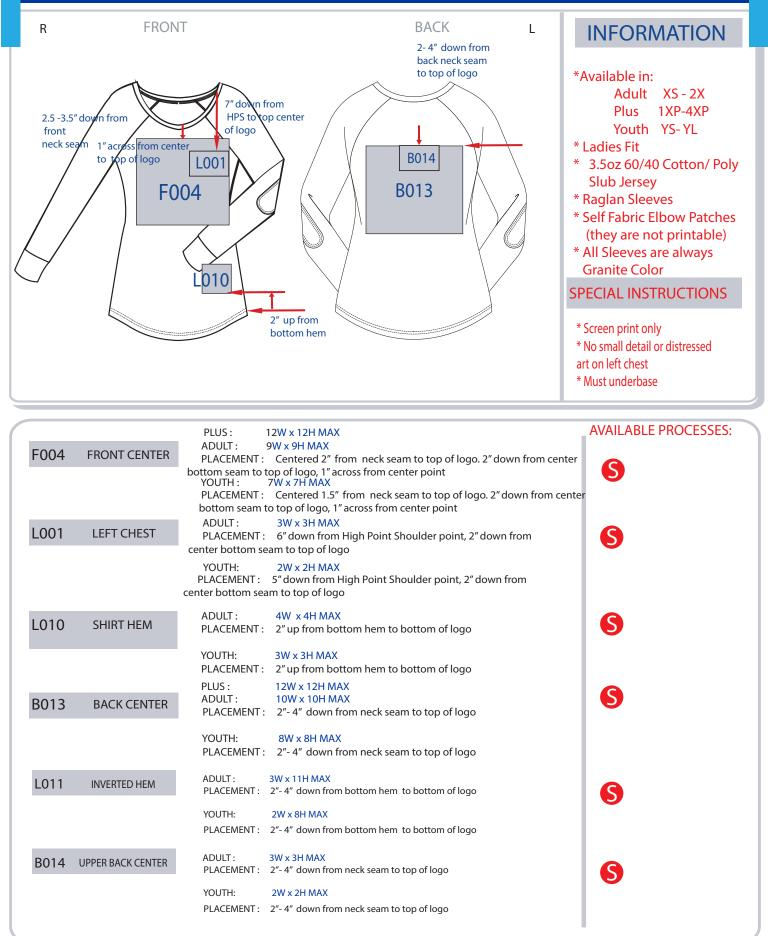
T65 / YT65

POWDER PUFF TEE



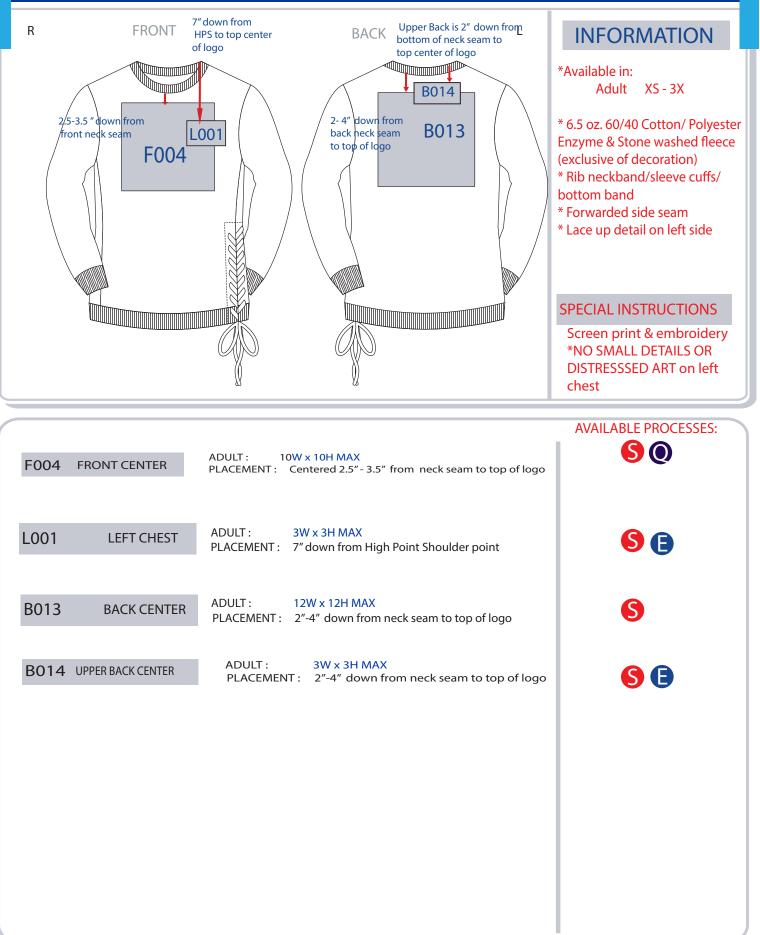
T66 / PT66\YT66

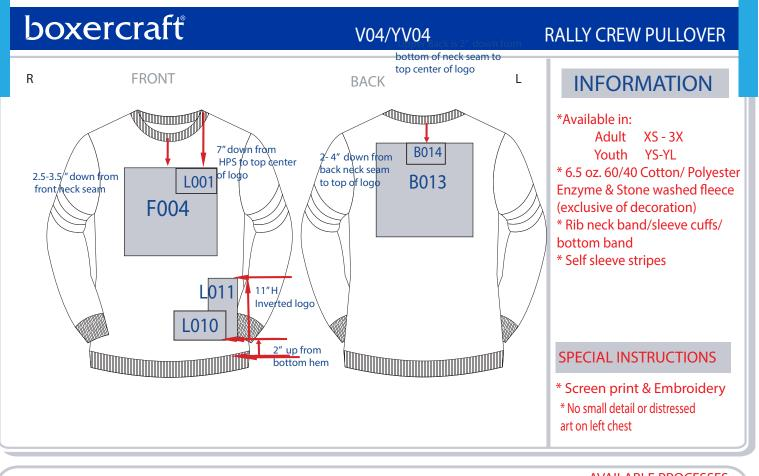
PREPPY PATCH SLUB TEE

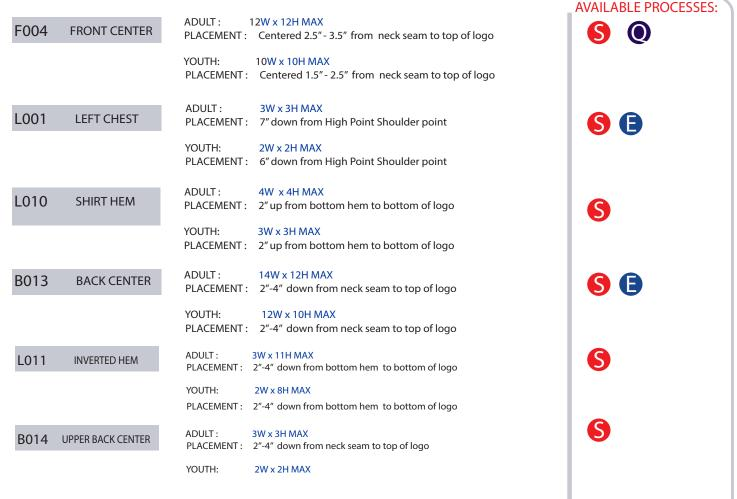


V03

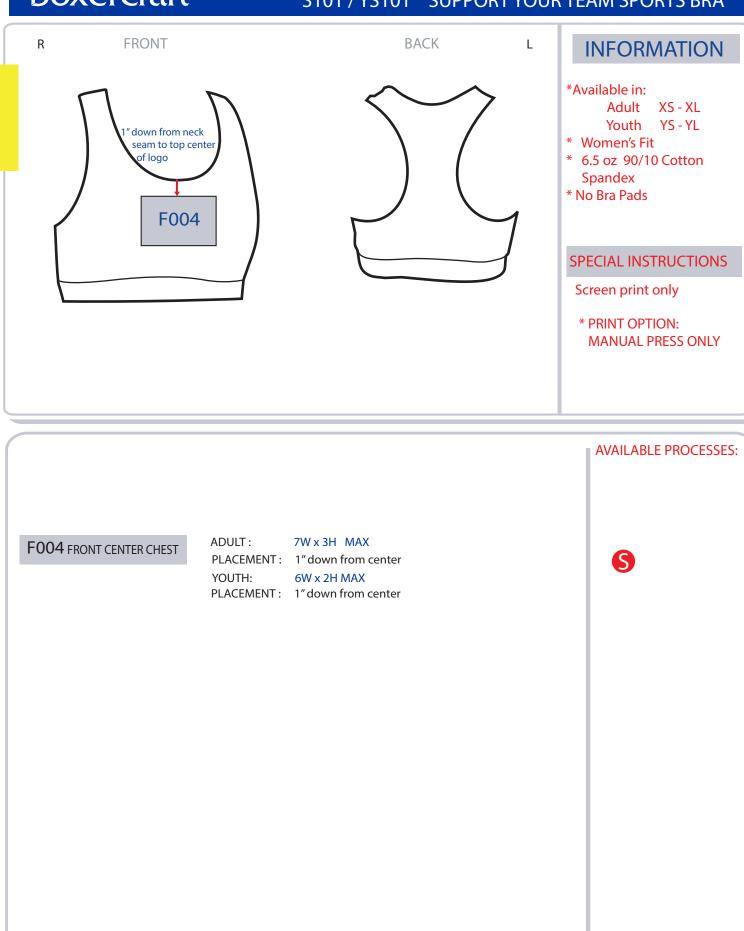
RALLY LACE-UP PULLOVER



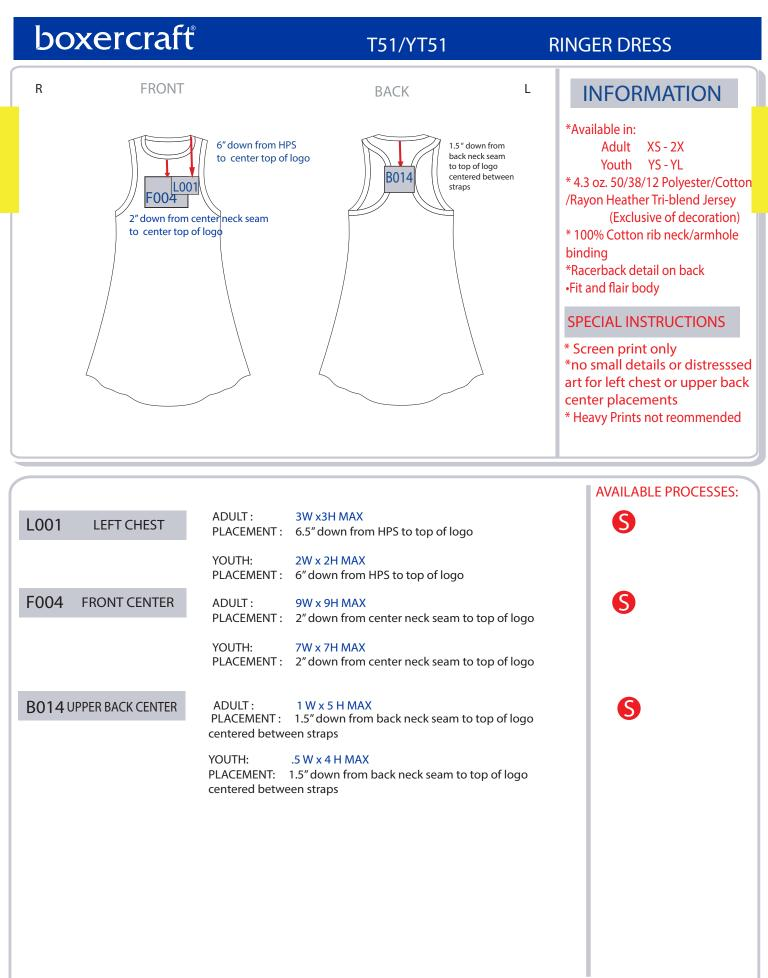




S101 / YS101 SUPPORT YOUR TEAM SPORTS BRA



boxercraft		T48/YT48	RINGER TANK
R FRONT		ВАСК	L INFORMATION
2" down from ce to center top of	nter neck seam	B014 B014 B013 A" down from HPS to center top of logo	Youth YS - YL
			AVAILABLE PROCESSES:
L001 LEFT CHEST	ADULT : 3W x3ł PLACEMENT : 6.5″ do	H MAX wn from HPS to top of logo	S
	YOUTH: 2W x 2 PLACEMENT : 6" dow	H MAX 'n from HPS to top of logo	
F004 FRONT CENTER		H MAX In from center neck seam to top o	of logo
	YOUTH: 7W x 7 PLACEMENT: 2″ dow	H MAX In from center neck seam to top o	of logo
B014 UPPER BACK CENTER	ADULT : 1.5W x PLACEMENT : 1.5" do centered between strap	5H MAX wn from back neck seam to top of the seam top of the seam top of the seam to top of the seam top of the seam to top of the seam top of the	
	YOUTH: 1W x 4 PLACEMENT: 1.5" dow centered between strag	vn from back neck seam to top o	of logo
B013 BACK CENTER		10H MAX n from center neck seam to top c	of logo
	YOUTH: 8W x 8 PLACEMENT: 3" dow	H MAX 'n from center neck seam to top o	of logo
L010 SHIRT HEM	YOUTH: 3W × 3H M	bottom hem to bottom of logo	S



T56/YT56

VINTAGE CHARM TANK

L

INFORMATION

R

FRONT

BACK

	7" down from H to center top of 01		*Available in: Adult XS - 3X Youth YS - YL * 5.3 oz. 100% Cotton Garment -Dyed Jersey (Exclusive of decoration) * Self-neck/armhole bindings * Back yoke panel with racerback detail * Envelope back detail SPECIAL INSTRUCTIONS * Screen print & Embroidery * no small details or distresssed art for left chest or upper back center placements
L001 LEFT CHEST	ADULT : PLACEMENT :	3W x3H MAX 6.5" down from HPS to top of logo	AVAILABLE PROCESSES:
	YOUTH: PLACEMENT :	2W x 2H MAX 6" down from HPS to top of logo	
F004 FRONT CENTER	ADULT : PLACEMENT :	9W x 9H MAX 2" down from center neck seam to top of logo	S
	YOUTH: PLACEMENT :	7W x 7H MAX 2" down from center neck seam to top of logo	
B014 UPPER BACK CENTER	ADULT : PLACEMENT :	2W x 2H MAX 1.5" down from back neck seam to top of logo centered between straps	S B
	YOUTH: PLACEMENT:	1.5W x 1.5H MAX 1.5" down from back neck seam to top of logo ce between straps	entered
B022 ENVELOPE HEM	ADULT : PLACEMENT :	2W x 12H MAX 1.5" down from back neck seam to top of logo, 1" from side vert seam	S
	YOUTH: PLACEMENT:	1.5W x 10H MAX 1.5″ down from back neck seam to top of logo, 1″ from side vert seam	
L010 SHIRT HEM	ADULT : PLACEMENT :	4W x 4H MAX 1" up from bottom seam to bottom of logo, 2" from side seam	S
	YOUTH: PLACEMENT:	3W x 3H MAX 1" up from bottom seam to bottom of logo, 2" from side seam	
		TEZ	

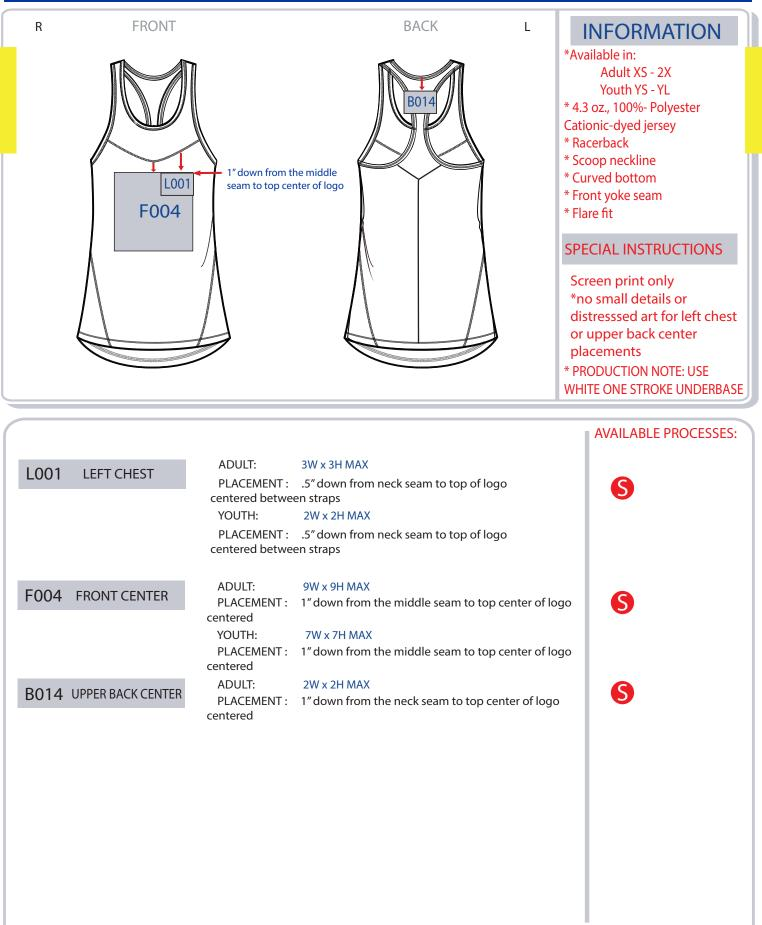
T59

ALL STAR DRESS

R	FRONT	BACK	L	INFORMATION
	6.5" down to center to F004 L001 2" down from HPS to center top of logo			*Available in: Adult XS - 2X * 4.3 oz. 50/38/12 Poly/Cotton/ Rayon Heather Tri-blend Jersey (Exclusive of decoration) * Self-band at neck * Lace-up V-neck * Twill drawcords * Self-contarsting sleeve stripes SPECIAL INSTRUCTIONS Screen print only
L001	LEFT CHEST ADULT : PLACEM	3W x3H MAX ENT : 6.5" down from HPS to top of logo		AVAILABLE PROCESSES:
F004	FRONT CENTER ADULT : PLACEM	9W x 9H MAX ENT : 2" down from center neck seam to top of	logo	6
B013	BACK CENTER PLACEMEN	9W x 9H MAX T: 4" down from bottom of the neck seam to top center of logo		6

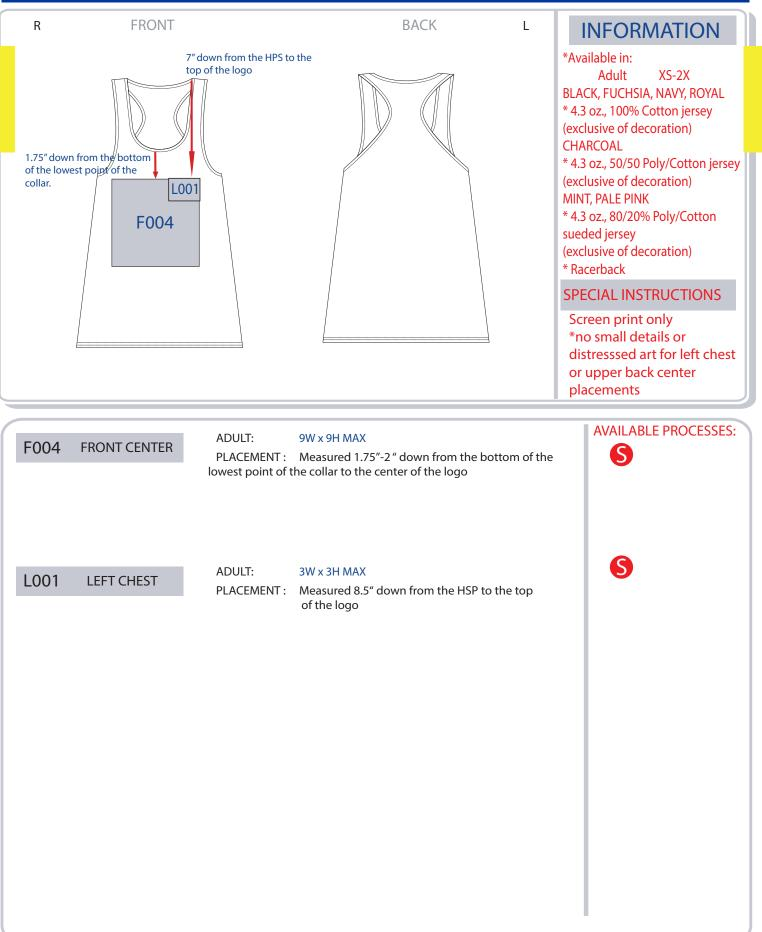
T81/YT81

TIGER STRIPE TANK



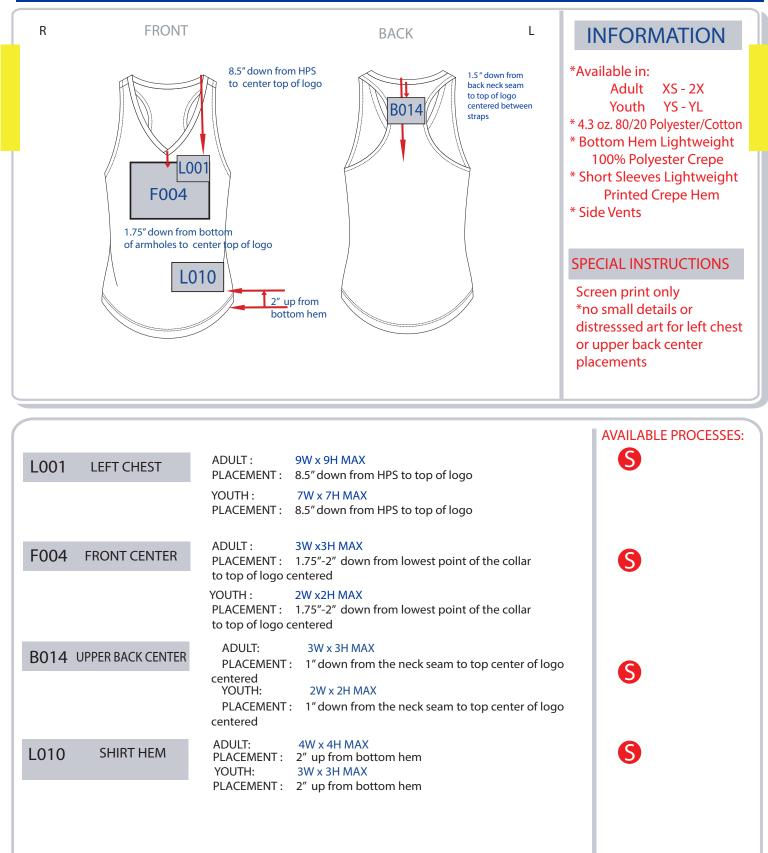
T83

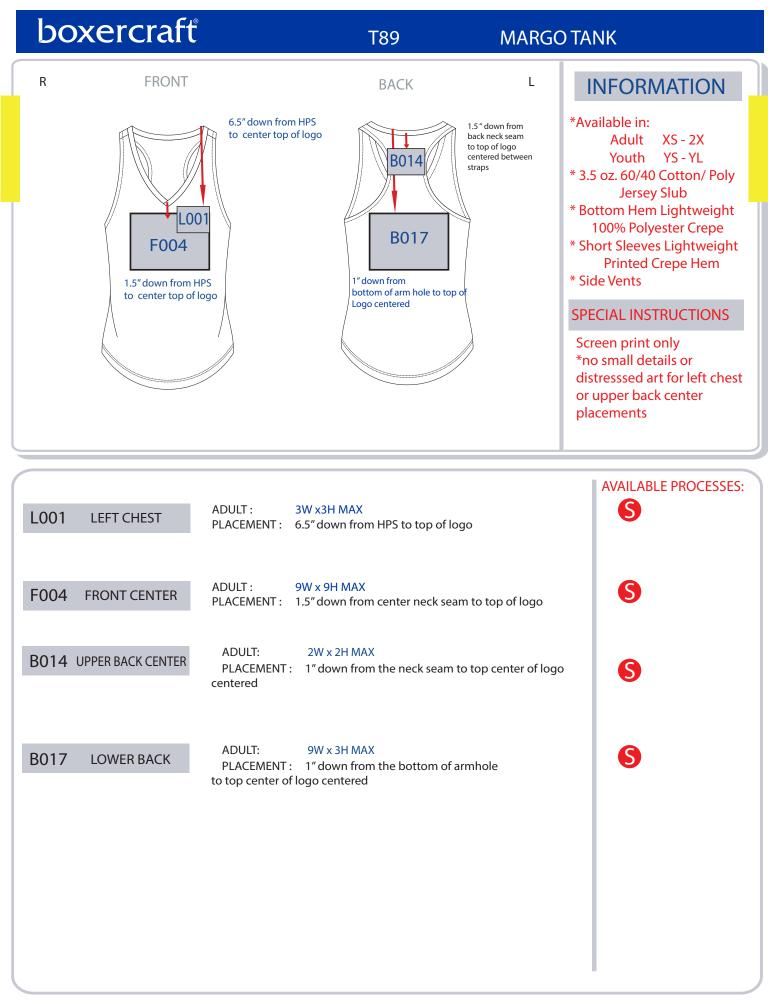
SLEEPY COVER UP



T88

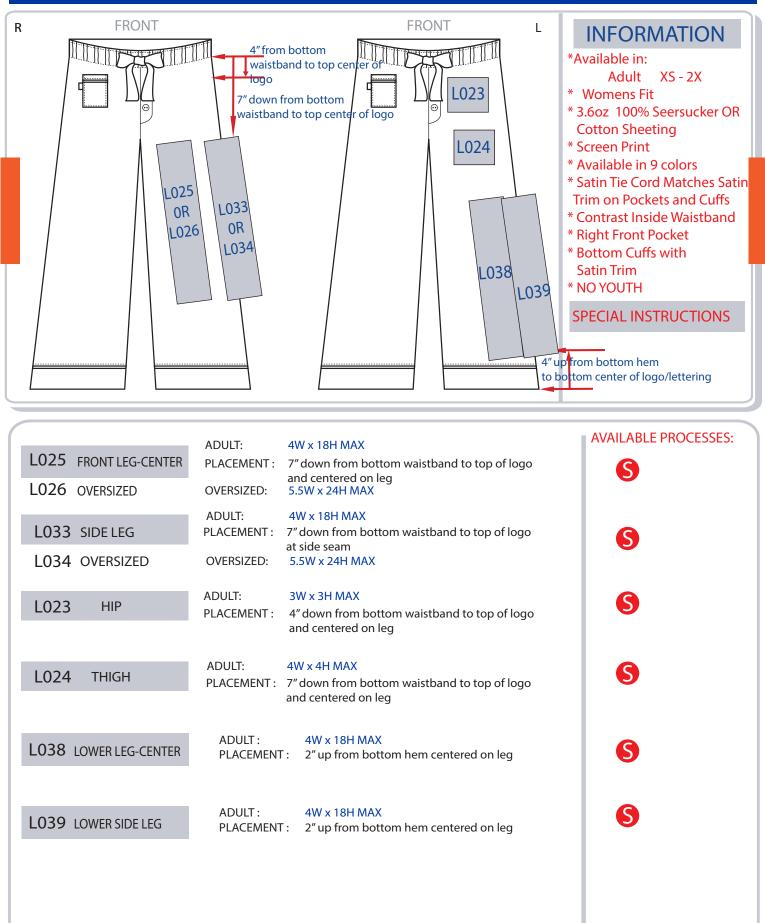
AT EASE TANK





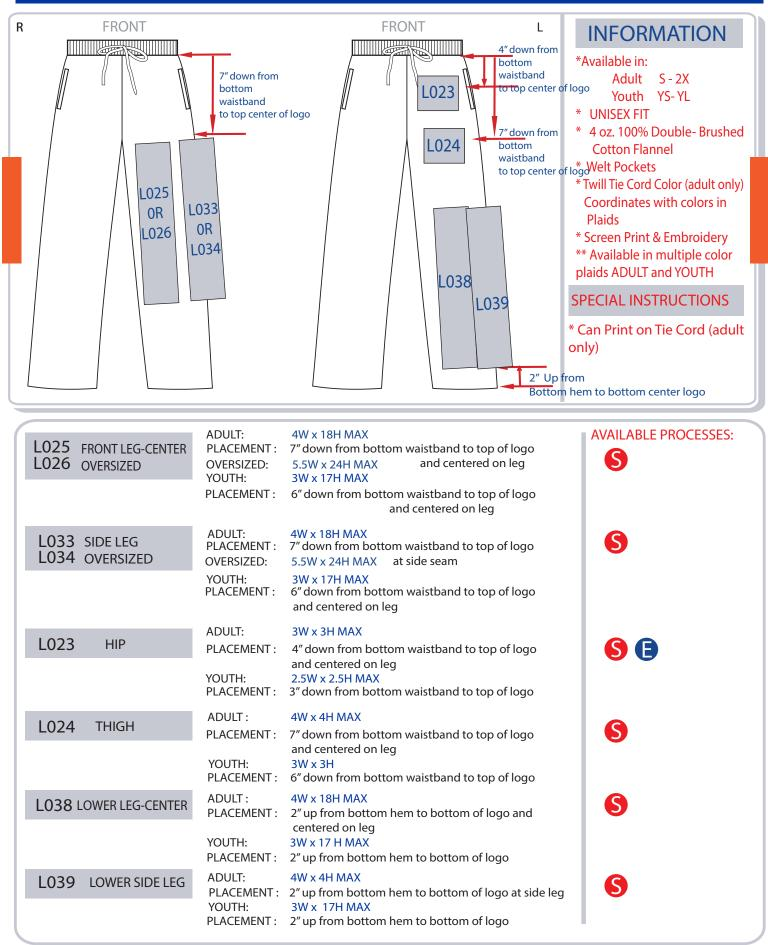
C16

V.I.P. COTTON PANT



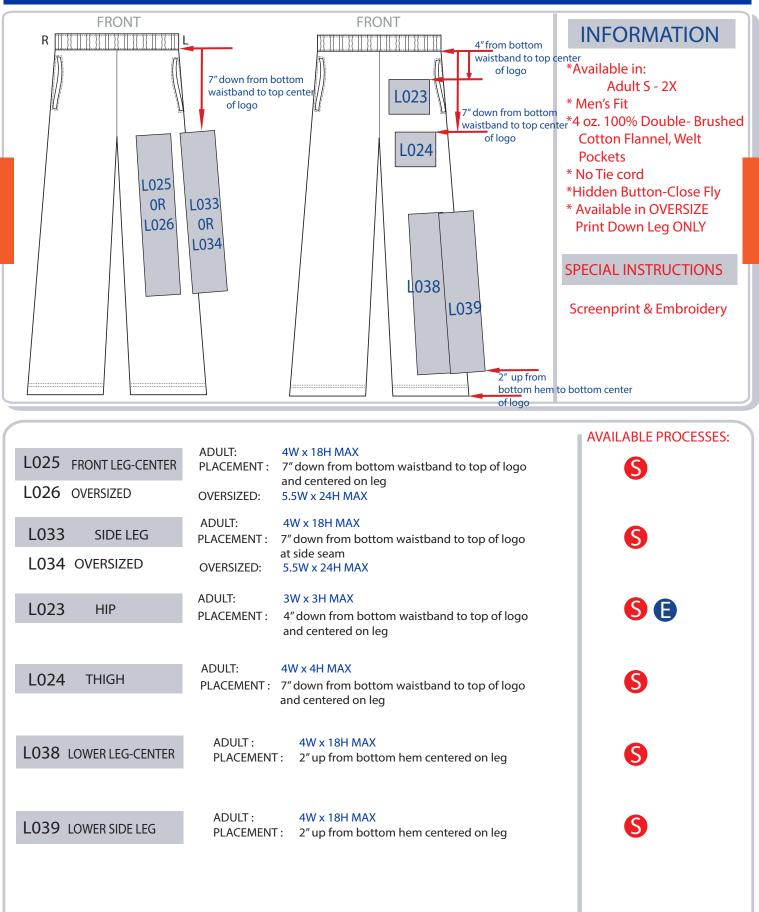
F20 / YF20

TEAM & FASHION FLANNEL PANT



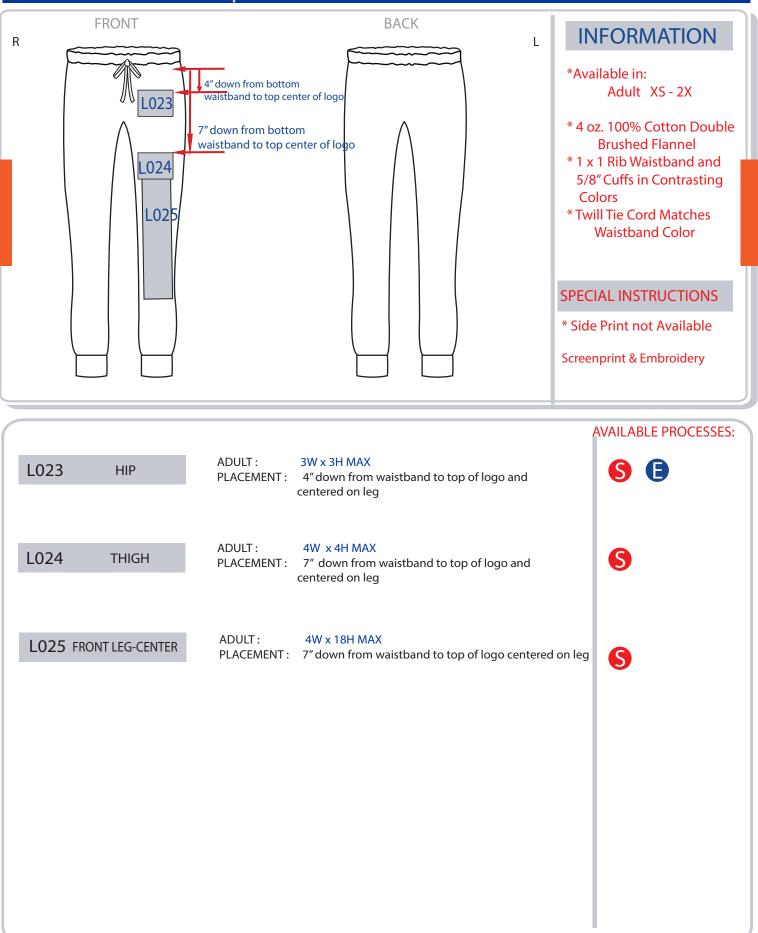
F24

CLASSIC FLANNEL PANT



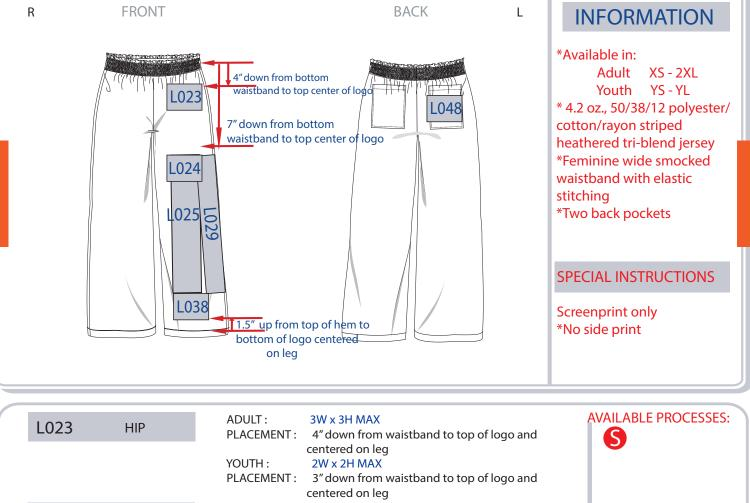
F60

TAILGATE JOGGER PANT



J15 /YJ15

MARGO PANT



L023	HIP	PLACEMENT :	4" down from waistband to top of logo and	S
		YOUTH :	centered on leg 2W x 2H MAX	
		PLACEMENT :	3" down from waistband to top of logo and centered on leg	
L024	THIGH	ADULT : PLACEMENT :	4W x 4H MAX 7" down from waistband to top of logo and	6
			centered on leg	S
		YOUTH:	3W x 3H MAX	
		PLACEMENT :	6" down from waistband to top of logo and centered on leg	
1038 1	OWER LEG-CENTER	ADULT :	4W x 18H MAX	
	OWER LEG-CEINTER	PLACEMENT :	1.5" up from bottom hem to bottom of logo centered on leg	
		YOUTH :	3W x 17H MAX	S
		PLACEMENT :	1" up from bottom hem to bottom of logo centered on leg	
1025	RONT LEG-CENTER	ADULT :	4W x 18H MAX	
LUZJ	NOINT LEG-CEINTER	PLACEMENT :	7" down from waistband to top of logo	
		YOUTH :	centered on leg 3W x 17H MAX	S
		PLACEMENT :		
			centered on leg	
L029	FRONT LEG-SIDE	ADULT :	4W x 18H MAX	S
2025		PLACEMENT :	side seam	
		YOUTH:	3W x 17H MAX	
		PLACEMENT :	side seam	
L048	BACK POCKET	ADULT :	3W x 3H MAX	S
2010	DACKTOCKET	PLACEMENT :	centered on pocket	
		YOUTH: PLACEMENT:	2W x 2H MAX centered on pocket	
		I L/ CLIVILINI.		

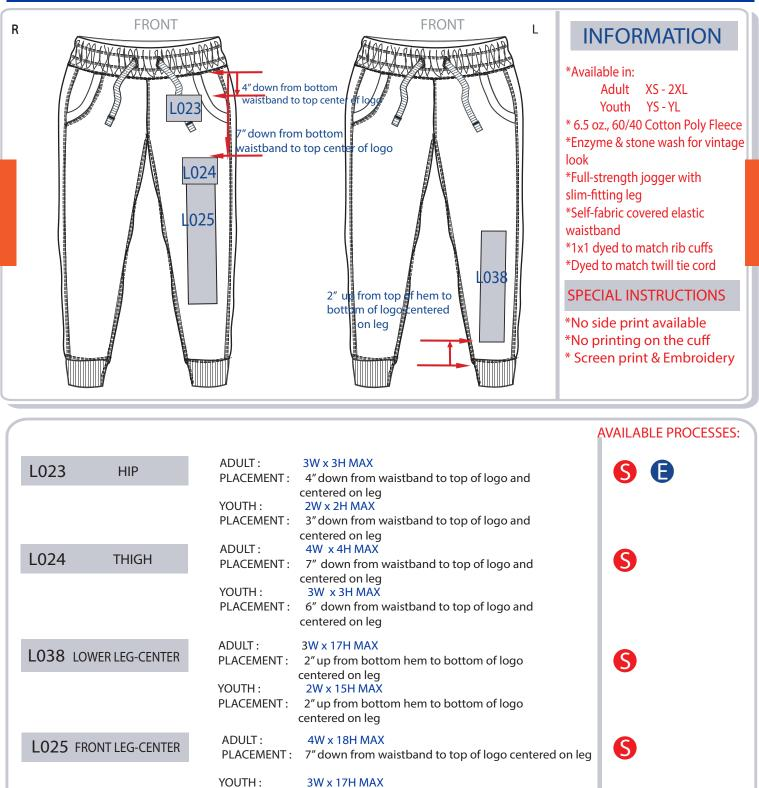
Confidential File ©2019 Boxercraft

J15/YJ15

***REVISED June 2019 RMG

K21 / YK21

RALLY JOGGER

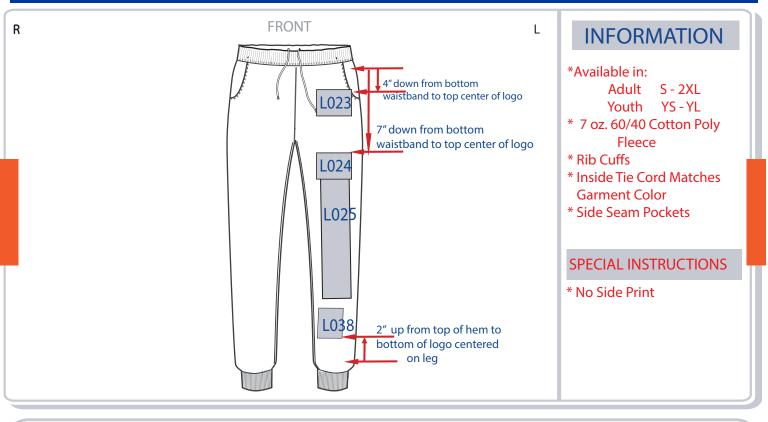


Confidential File ©2019 Boxercraft

PLACEMENT: 6" down from waistband to top of logo centered on leg

K60 / YK60

MEN'S CLASSIC JOGGER

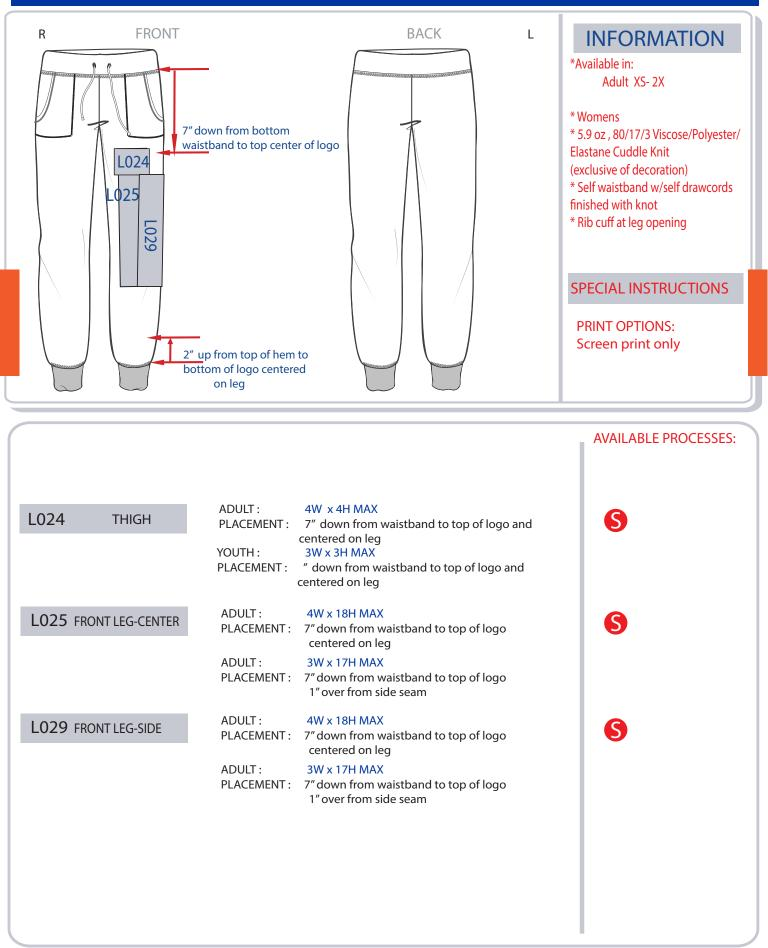


L023 HIP	ADULT: 3W x 3H MAX PLACEMENT: 4" down from waistband to top of logo and centered on leg YOUTH: 2W x 2H MAX	S ()
L024 THIGH	PLACEMENT: 3" down from waistband to top of logo and centered on leg ADULT: 4W x 4H MAX PLACEMENT: 7" down from waistband to top of logo and centered on leg YOUTH: 3W x 3H MAX PLACEMENT: 6" down from waistband to top of logo and centered on leg	S
L038 LOWER LEG-CENTER	ADULT :4W x 18H MAXPLACEMENT :2" up from bottom hem to bottom of logo centered on legYOUTH :3W x 17H MAXPLACEMENT :2" up from bottom hem to bottom of logo centered on leg	S
L025 FRONT LEG-CENTER	ADULT:4W x 18H MAXPLACEMENT:7" down from waistband to top of logo centered on legYOUTH:3W x 17H MAXPLACEMENT:6" down from waistband to top of logo centered on leg	S

AVAILABLE PROCESSES:

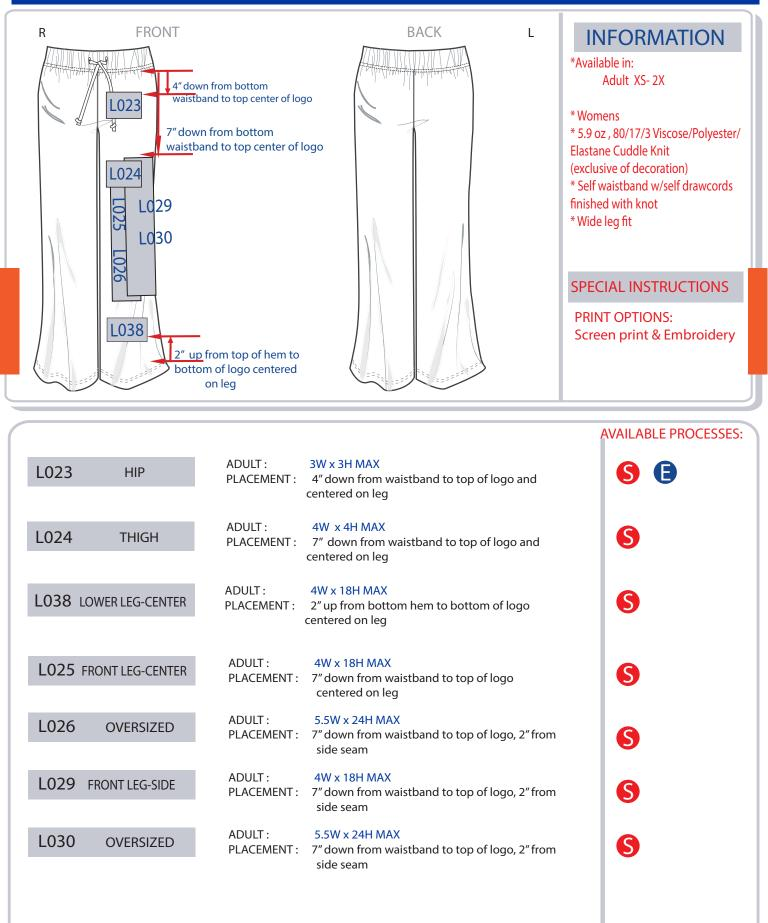
L09/YL09

WOMEN'S CUDDLE JOGGER



L10

WOMEN'S CUDDLE WIDE LEG PANT

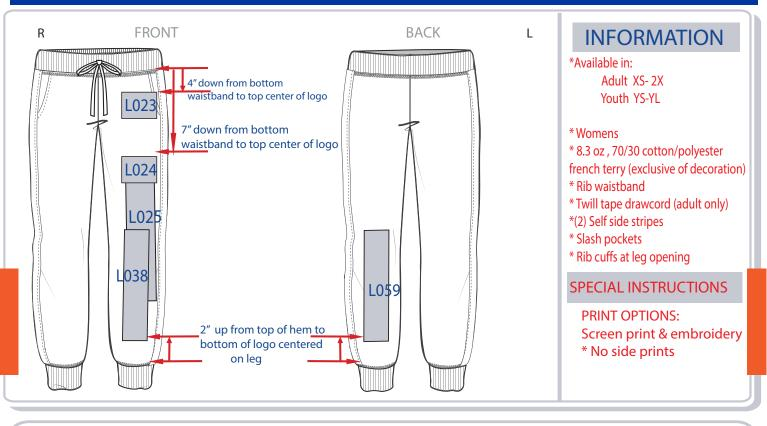


Confidential File ©2019 Boxercraft

R43/YR43

LADIES STADIUM JOGGER

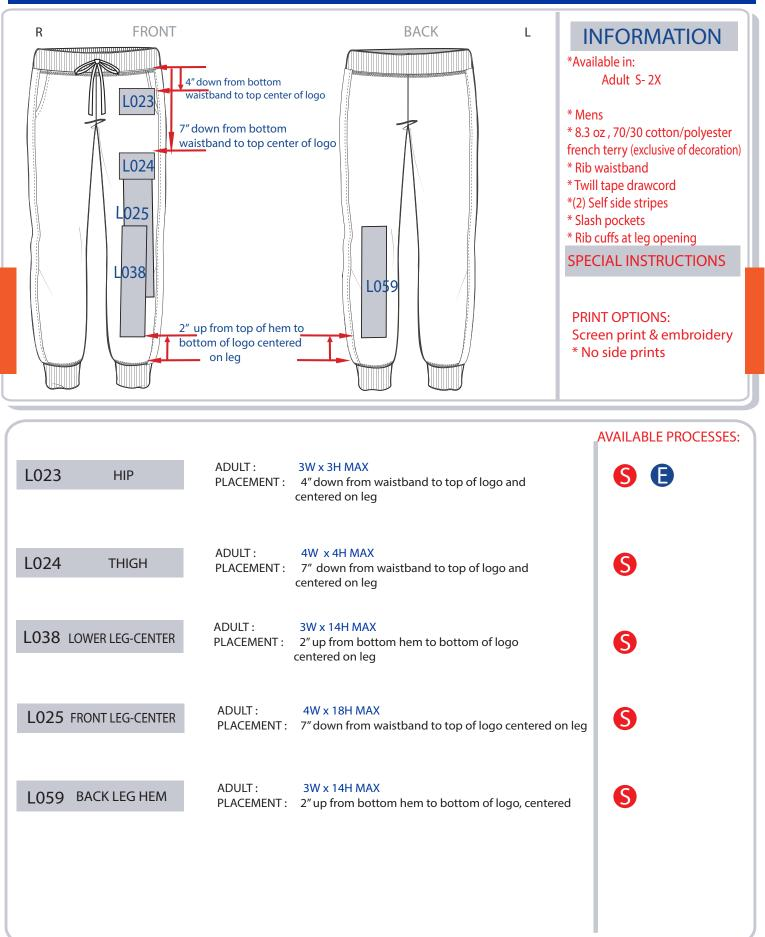
AVAILABLE PROCESSES:



L023 HIP	ADULT : 3W x 3H MAX PLACEMENT : 4" down from waistband to top of logo and centered on leg YOUTH: 2W x 2H MAX PLACEMENT : 3" down from waistband to top of logo and centered on leg	S B
L024 ТНІGН	ADULT : 4W x 4H MAX PLACEMENT : 7" down from waistband centered on leg	S
	YOUTH: 3W x 3H MAX PLACEMENT: 6" down from waistband to top of logo centered on leg	
L038 LOWER LEG-CEN	r Excement : 2 up nom bottom nem centered of neg	S
	YOUTH: 2W x 12H MAX PLACEMENT : 2" up from bottom hem to top of logo and centered on leg	
L025 FRONT LEG-CEN	PLACEMENT: 7 ^a down from waistband to top of logo centered on leg	S
	YOUTH: 3W x 17H MAX PLACEMENT : 6" down from waistband to top of logo centered on leg	
L059 BACK LEG HE	EM ADULT : 3W x 14H MAX PLACEMENT : 2" up from bottom hem to bottom of logo, centered	S
	YOUTH: 2W x 12H MAX PLACEMENT : 2" up from bottom hem to bottom of logo, centered	•

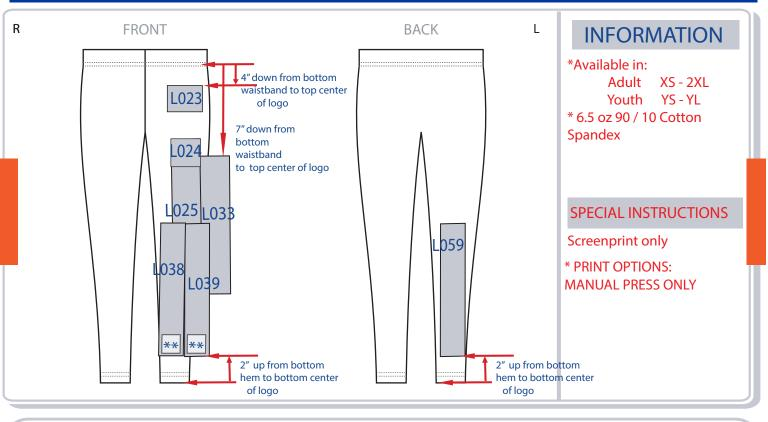
R44

MEN'S STADIUM JOGGER



S08 / YS08

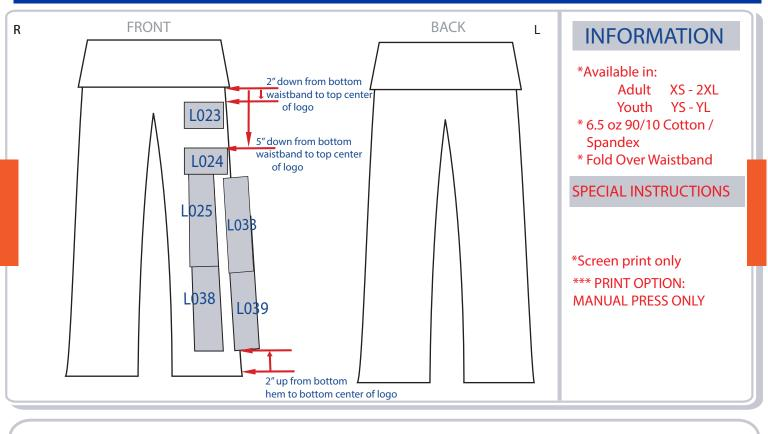
LOVE 'EM LONGER LEGGING



L023	HIP	ADULT :	3W x 3H MAX	AVAILABLE PROCESSES:
LU23	1 IIF	PLACEMENT :	4" down from waistband to top of logo and centered on leg	S
		YOUTH:	2W x 2H MAX	
			3" down from waistband to top of logo and centered on leg	
L024	THIGH	ADULT :	4W x 4H MAX	
LUZT	mon	PLACEMENT : YOUTH:	6" down from waistband centered on leg 3W x 3H MAX	S
		PLACEMENT :		
		ADULT :	centered on leg 3W x 17H MAX	
L038 LC	OWER LEG-CENTER	PLACEMENT:		S
		YOUTH:	2W x 10H MAX	
		PLACEMENT :	2" up from bottom hem to top of logo and centered on leg	
1030 1	OWER SIDE LEG	ADULT :	3W x 17H MAX	
L039 L	OWER SIDE LEG	PLACEMENT : YOUTH:	2" up from bottom hem to bottom of logo, 2" from side 2W x 10H MAX	e S
		PLACEMENT :		2
	RONT LEG-CENTER	ADULT :	4W x 18H MAX	
L025 11		PLACEMENT : YOUTH:	7" down from waistband to top of logo centered on le 2W x 10H MAX	g S
		PLACEMENT :	6" down from waistband to top of logo centered on le	g
1033 0	SIDE LEG	ADULT :	4W x 18H MAX	
L033 .		PLACEMENT : YOUTH:	2" up from bottom hem to bottom of logo, 2" from side 2W x 10H MAX	ŝ
		PLACEMENT :	2" up from bottom hem to bottom of logo, 2" from sid	
1059	BACK LEG HEM	ADULT :	3W x 17H MAX	
		PLACEMENT : YOUTH:	2" up from bottom hem to bottom of logo, centered 2W x 10H MAX	S
		PLACEMENT :	2" up from bottom hem to bottom of logo, centered	
				-

S16/YS16

PRACTICE PANT

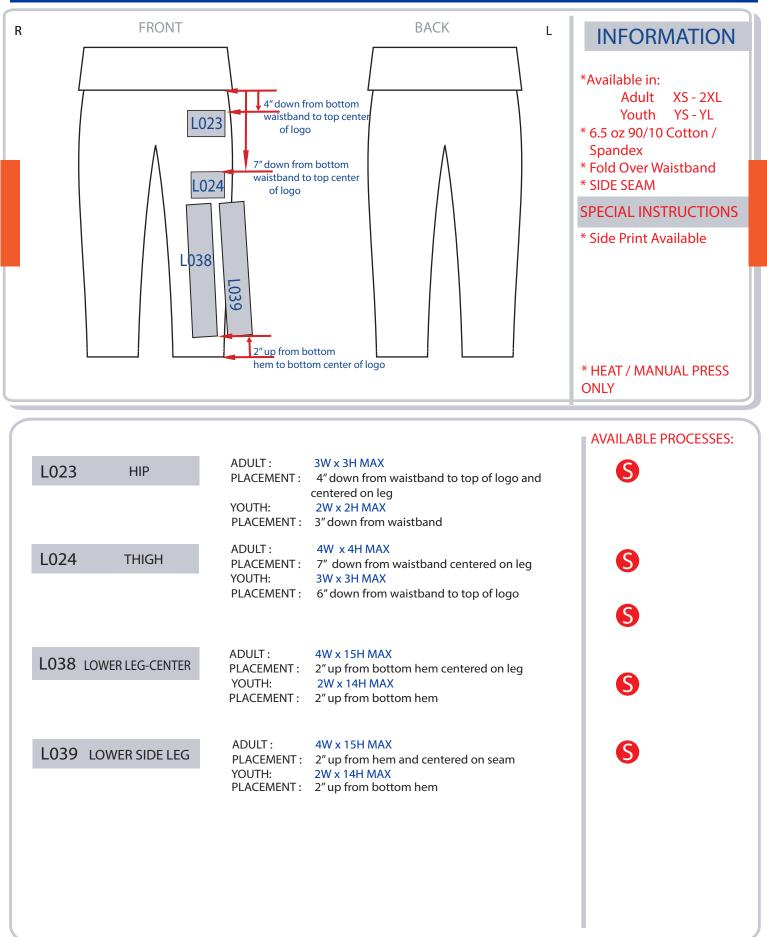


L023	HIP	ADULT : PLACEMENT : YOUTH: PLACEMENT :	3W x 3H MAX 4" down from waistband to top of logo and centered on leg 2W x 2H MAX 3" down from waistband	AVAILABLE PROCESSES:
L024	THIGH	ADULT : PLACEMENT : YOUTH: PLACEMENT :	4W x 4H MAX 7" down from waistband centered on leg 3W x 3H MAX	S
L038 LO	WER LEG-CENTER	ADULT : PLACEMENT : YOUTH: PLACEMENT :	4W x 18H MAX 2" up from bottom hem centered on leg 3W x 17H MAX 2" up from bottom hem	S
L039 L0	OWER SIDE LEG	ADULT : PLACEMENT : YOUTH: PLACEMENT :	4W x 18H MAX 2" up from hem and centered on seam 3W x 17H MAX 2" up from bottom hem	S
L025 FR	ONT LEG-CENTER	ADULT : PLACEMENT : YOUTH: PLACEMENT :	3W x 17H MAX	S
L033 s	IDE LEG	ADULT : PLACEMENT : YOUTH: PLACEMENT :	4W x 18H MAX 7" down from waistband, centered on leg 3W x 17H MAX 6" down from waistband, centered on leg	S

Confidential File ©2019 Boxercraft

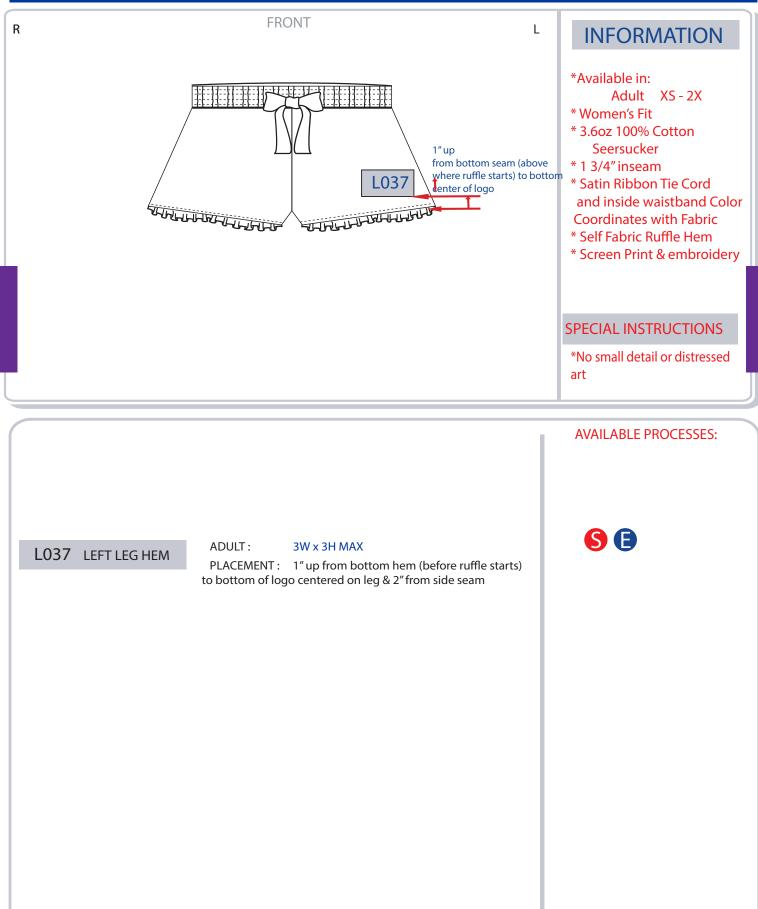
S34 / YS34

PRACTICE CAPRI



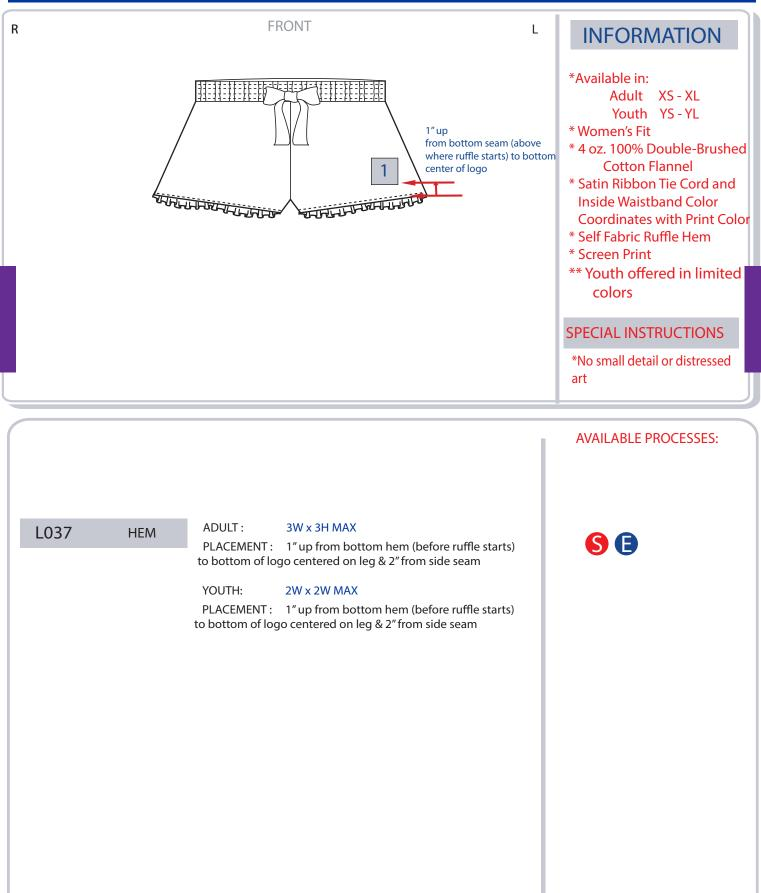
C41

COTTON VIP BITTY



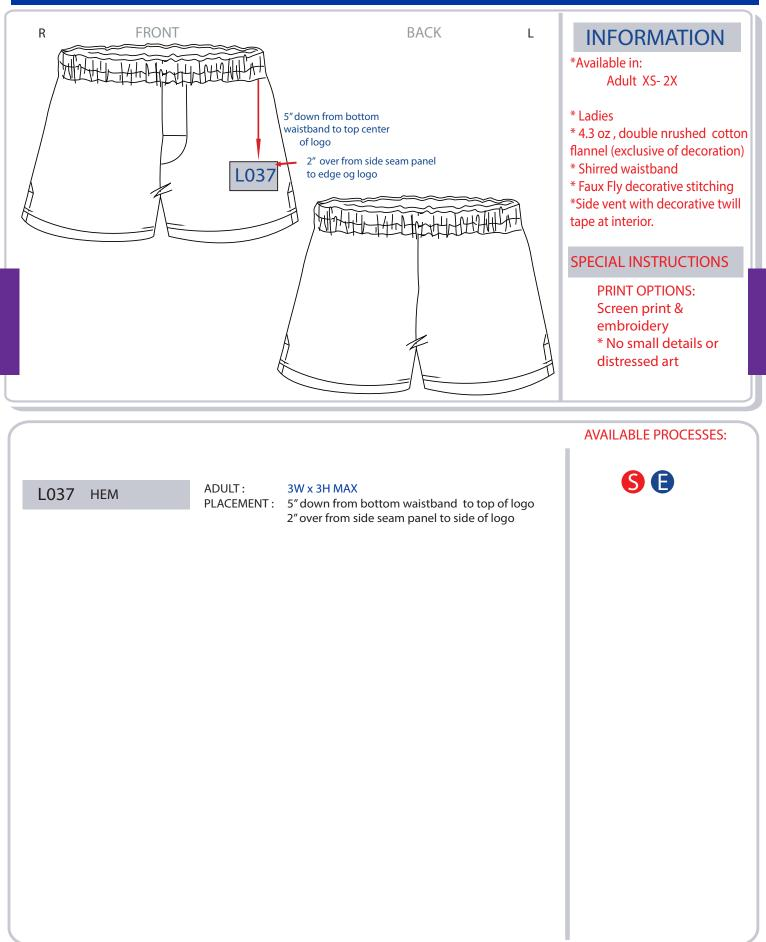
F41 / YF41

V.I.P. BITTY BOXER



F42

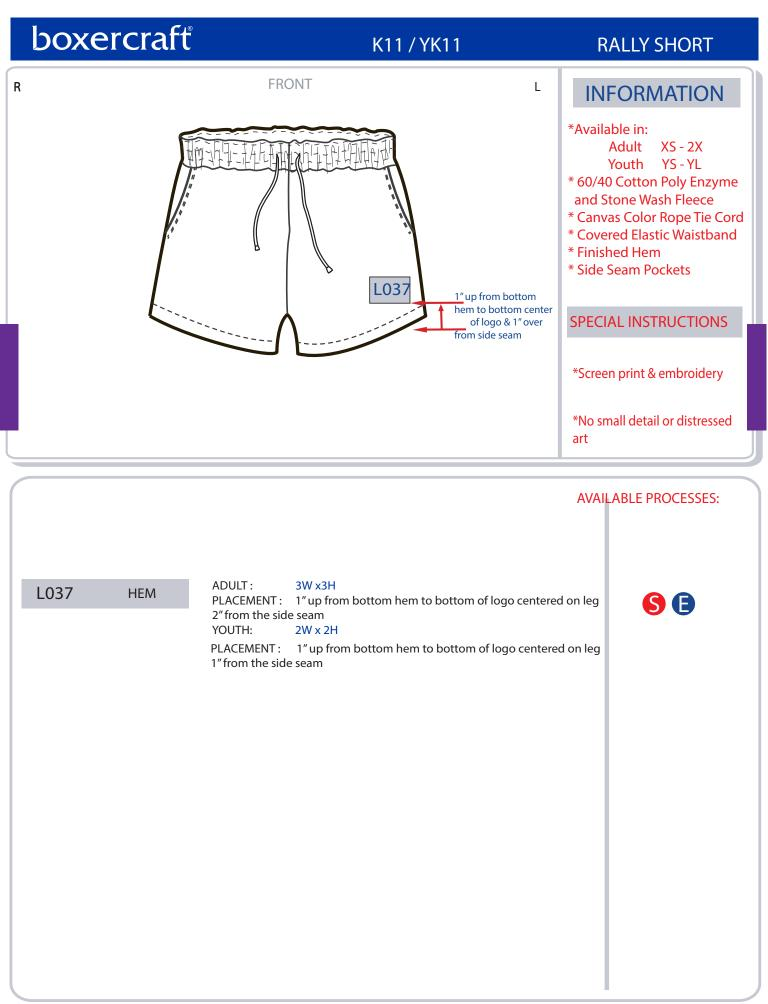
ESSENTIAL FLANNEL SHORT



F48

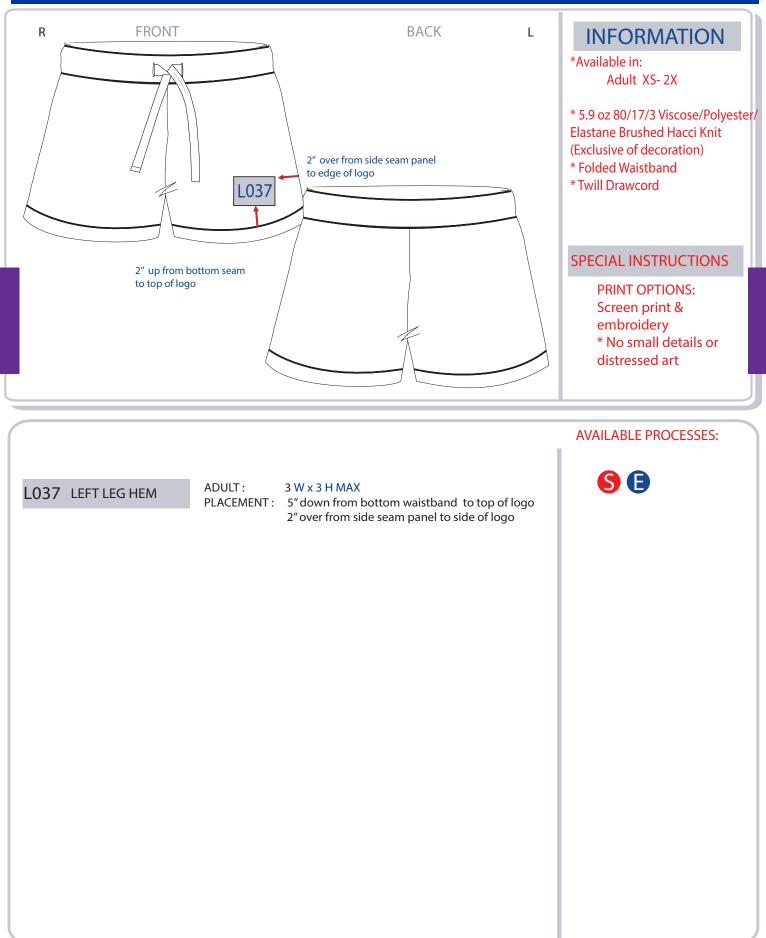
CLASSIC FLANNEL BOXER





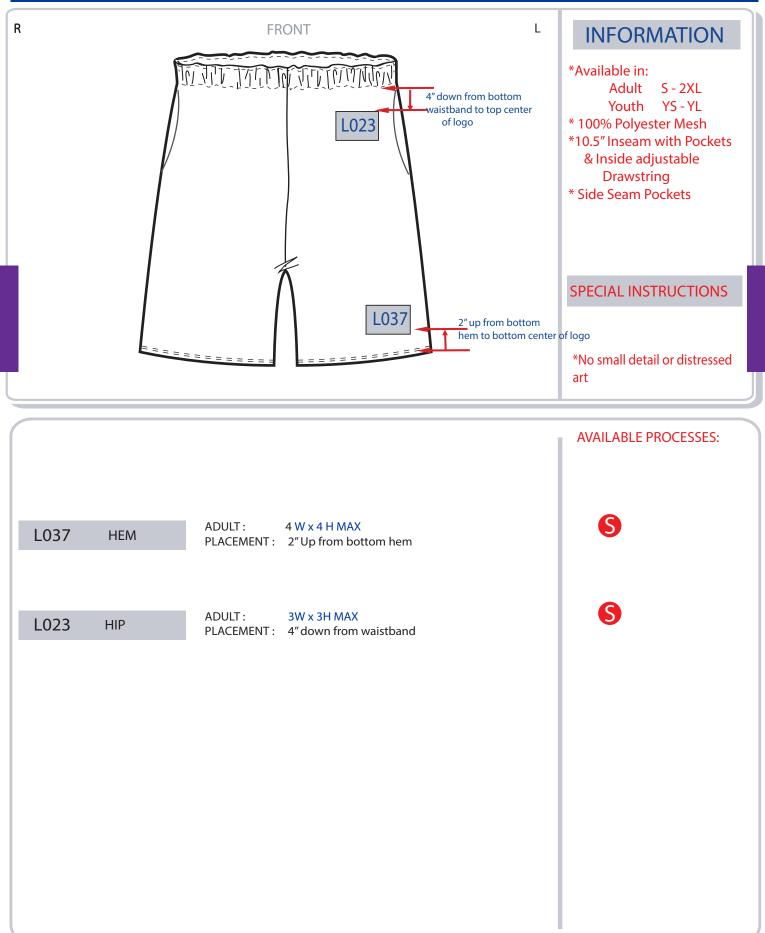
L11

CUDDLE SHORT



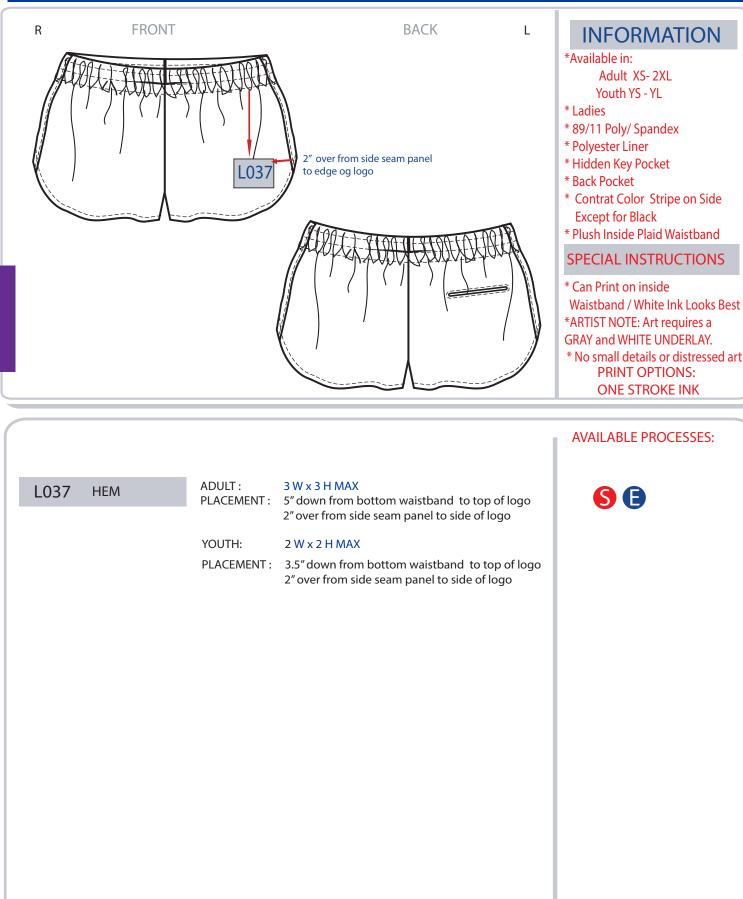
M68

FULL COURT MESH SHORT



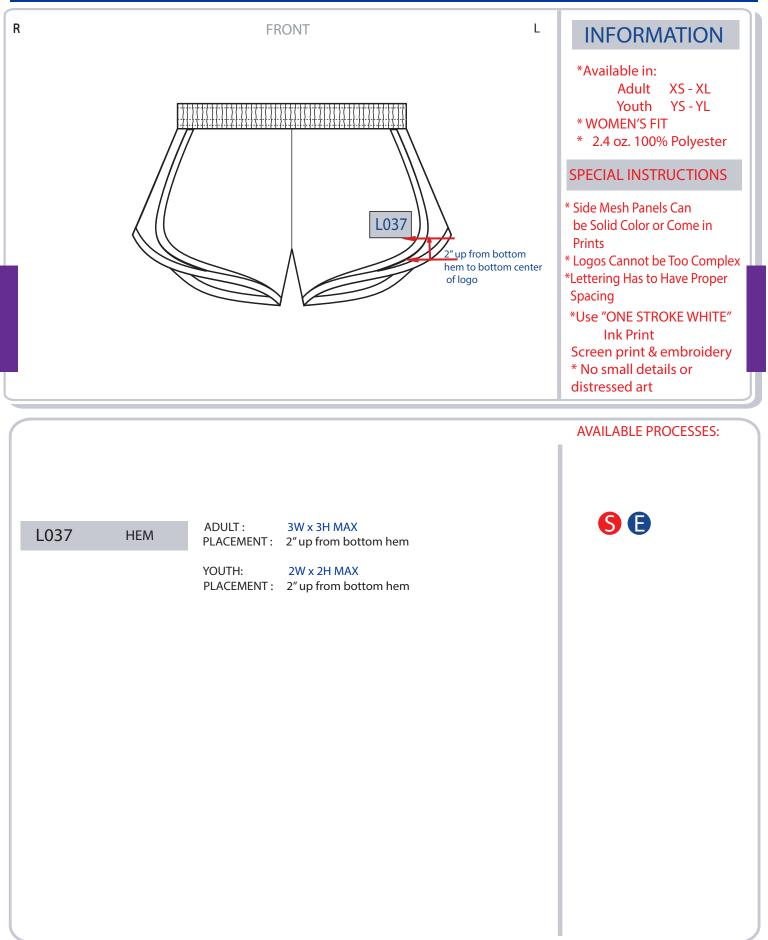
P60 / YP60

ELITE SHORT



P62 / YP62

VELOCITY SHORT



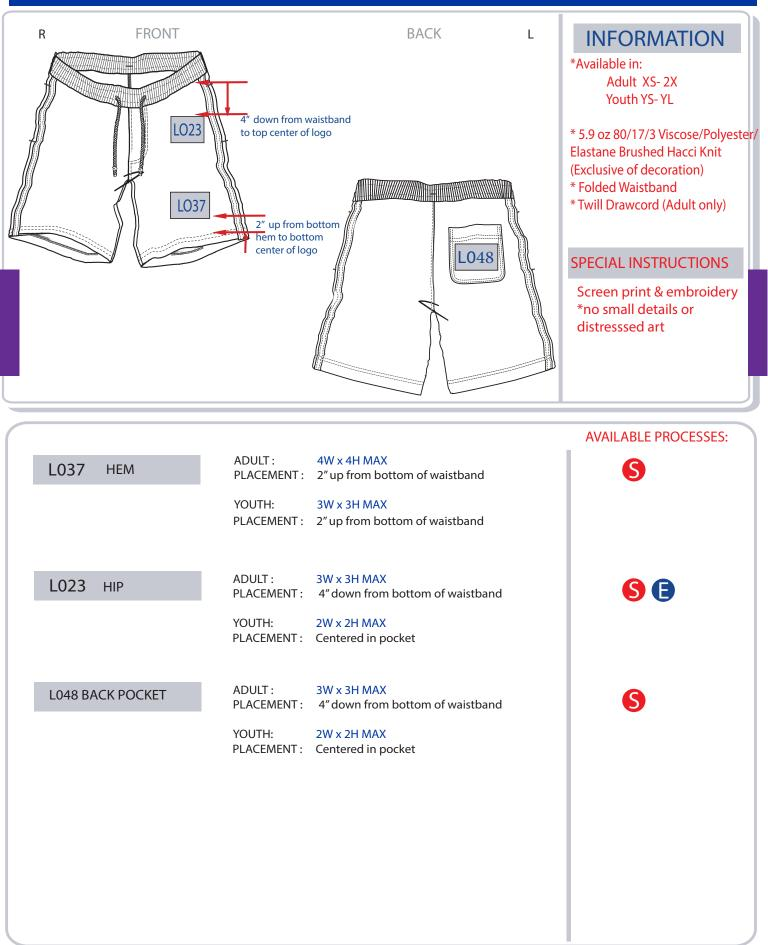
R65/YR65

RELAY SHORT



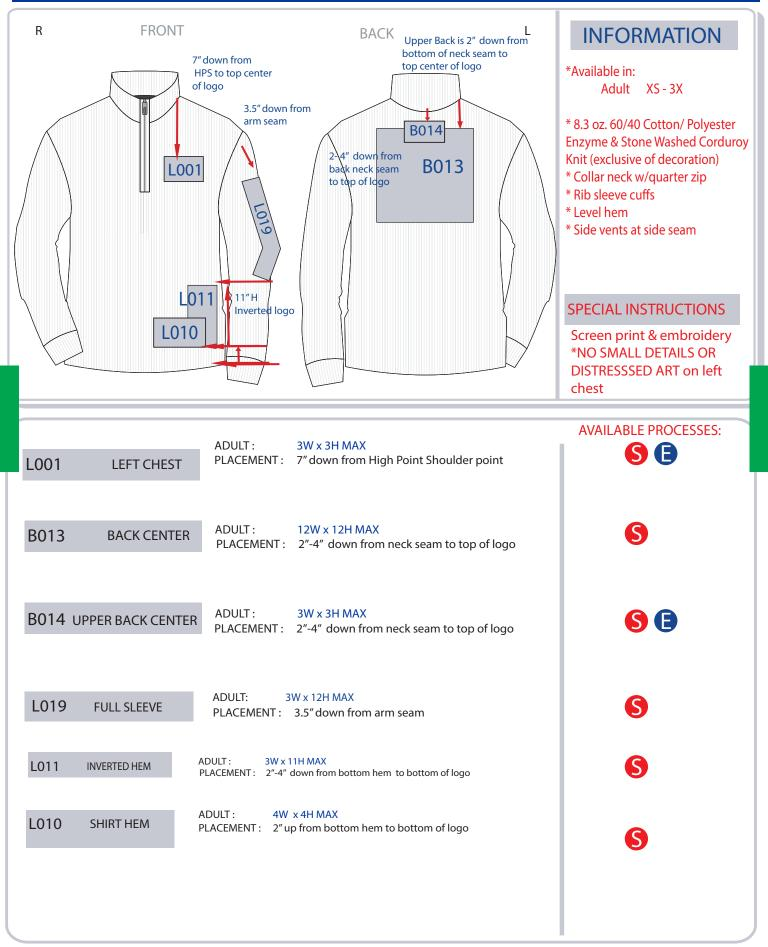
R70/YR70

MEN'S STADIUM SHORT



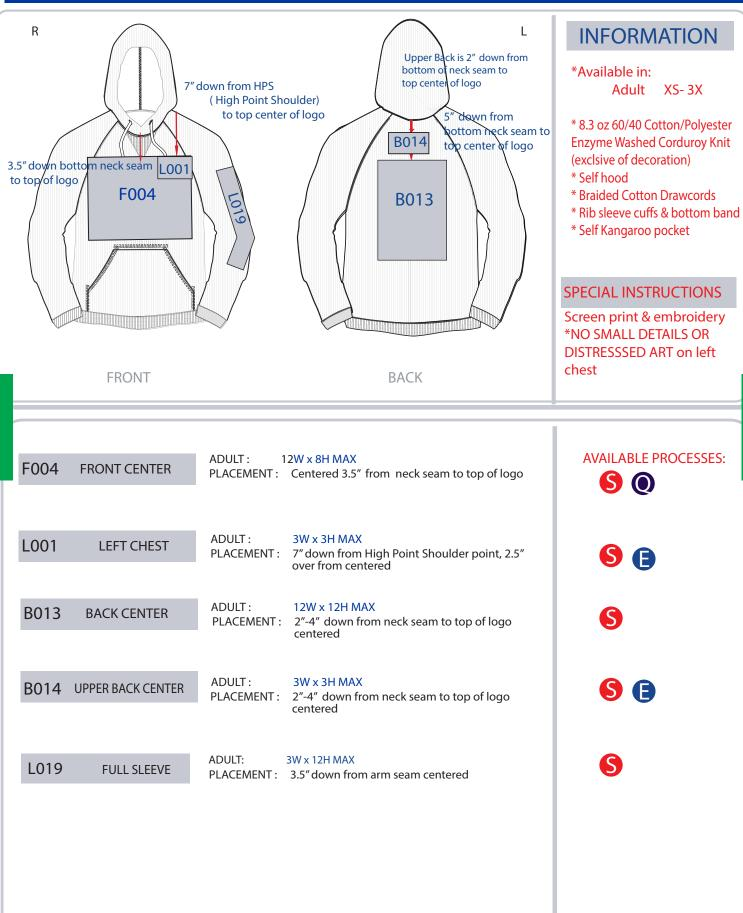
D03

RALLY CORDUROY QTR ZIP PULLOVER

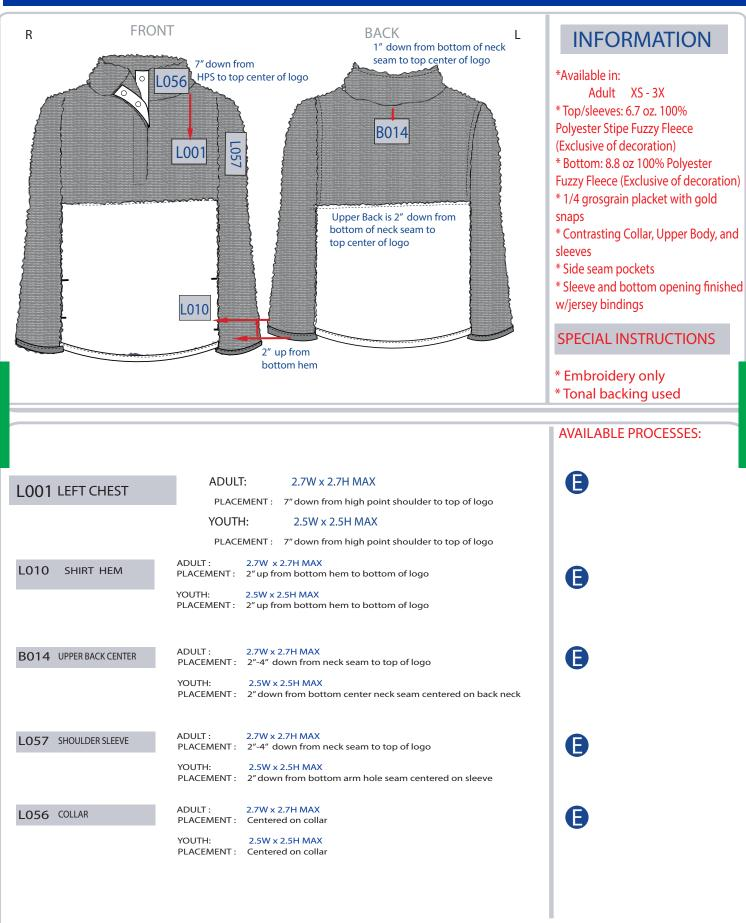


D04

RALLY CORUROY HOODIE



LADIES FUZZY FLEECE PULLOVER



FZ01

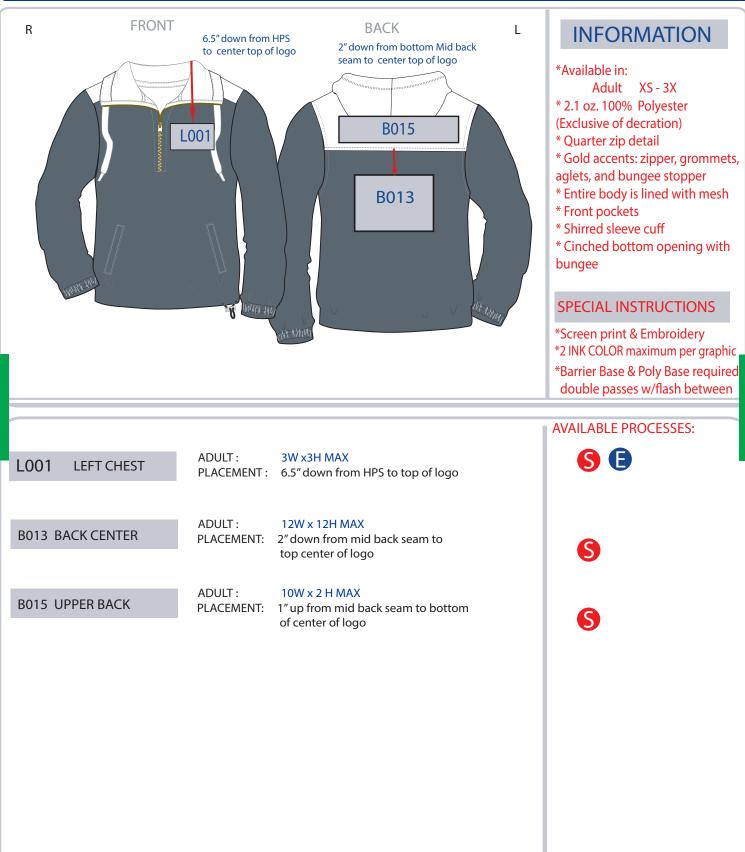
MEN'S FUZZY FLEECE PULLOVER

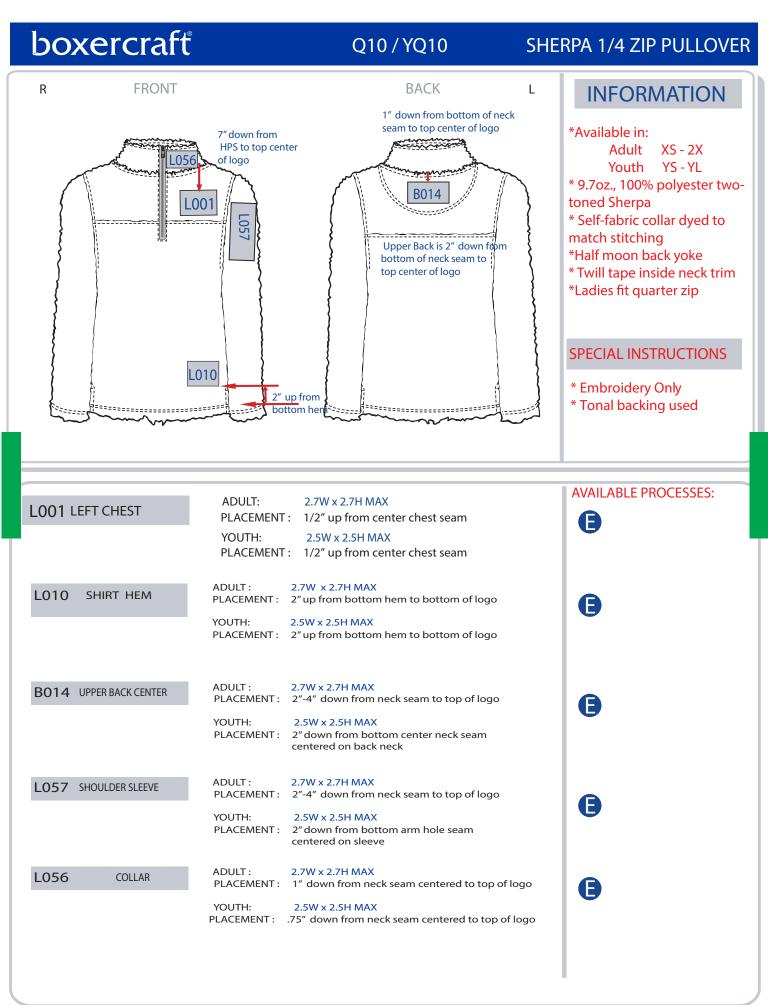


FZ02

P63

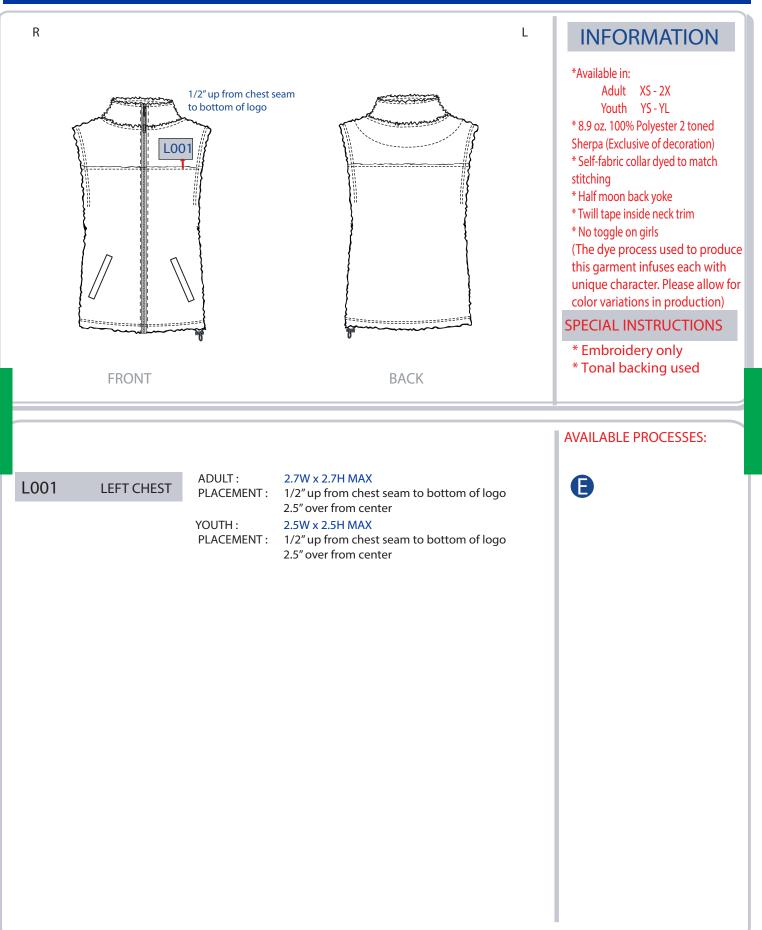
STADIUM ANORAK





Q11/YQ11

FULL ZIP SHERPA VEST



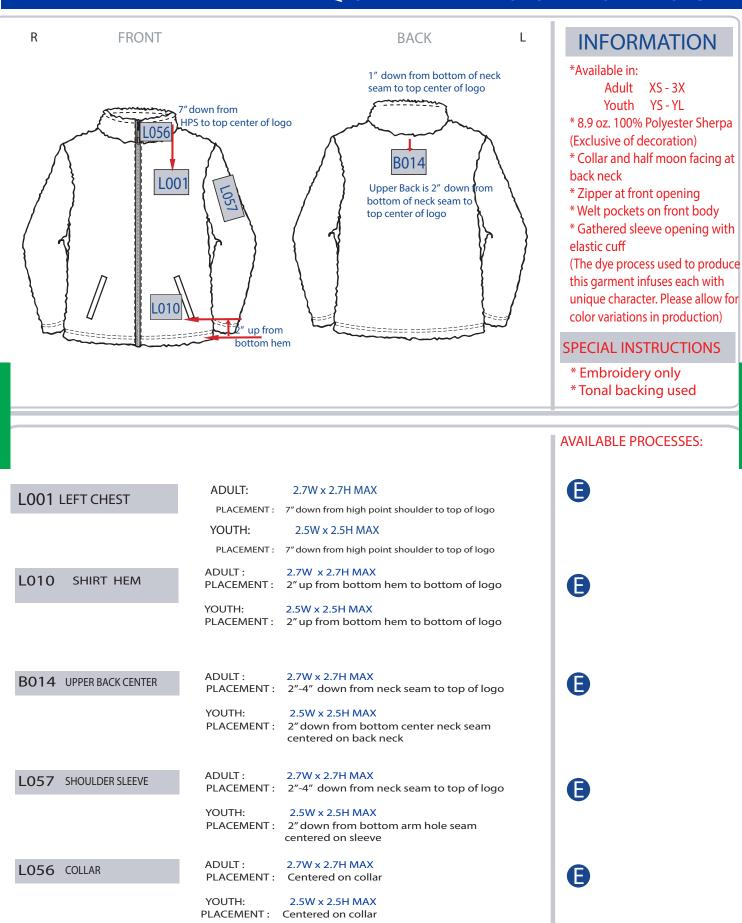
Q12/YQ12

LADIES FULL ZIP SHERPA JACKET

DOACICICIT	QTZ/YQTZ	LADIES FULL ZIP SHERPA JACKET
r front	ВАСК	L INFORMATION
	1" down from bott seam to top center B014 Upper Back is 2" du bottom of neck sea top center of logo	Adult XS - 3X Youth YS - YL * 8.9 oz. 100% Polyester Sherpa (Exclusive of decoration) * Collar and half moon facing at back neck
		AVAILABLE PROCESSES:
L001 LEFT CHEST	ADULT:2.7W x 2.7H MAXPLACEMENT :7" down from high point shoulder to toYOUTH:2.5W x 2.5H MAXPLACEMENT :7" down from high point shoulder to to	
L010 SHIRT HEM	ADULT : 2.7W x 2.7H MAX PLACEMENT : 2" up from bottom hem to bo	ttom of logo
	YOUTH:2.5W x 2.5H MAXPLACEMENT :2" up from bottom hem to bo	ttom of logo
B014 UPPER BACK CENTER	ADULT : 2.7W x 2.7H MAX PLACEMENT : 2"-4" down from neck seam t	to top of logo
	YOUTH:2.5W x 2.5H MAXPLACEMENT:2" down from bottom center centered on back neck	neck seam
L057 SHOULDER SLEEVE	ADULT : 2.7W x 2.7H MAX PLACEMENT : 2"-4" down from neck seam t	to top of logo
	YOUTH:2.5W x 2.5H MAXPLACEMENT:2" down from bottom arm ho centered on sleeve	ole seam
L056 COLLAR	ADULT : 2.7W x 2.7H MAX PLACEMENT : Centered on collar	Θ
	YOUTH:2.5W x 2.5H MAXPLACEMENT:Centered on collar	

Q13

MEN'S FULL ZIP SHERPA JACKET



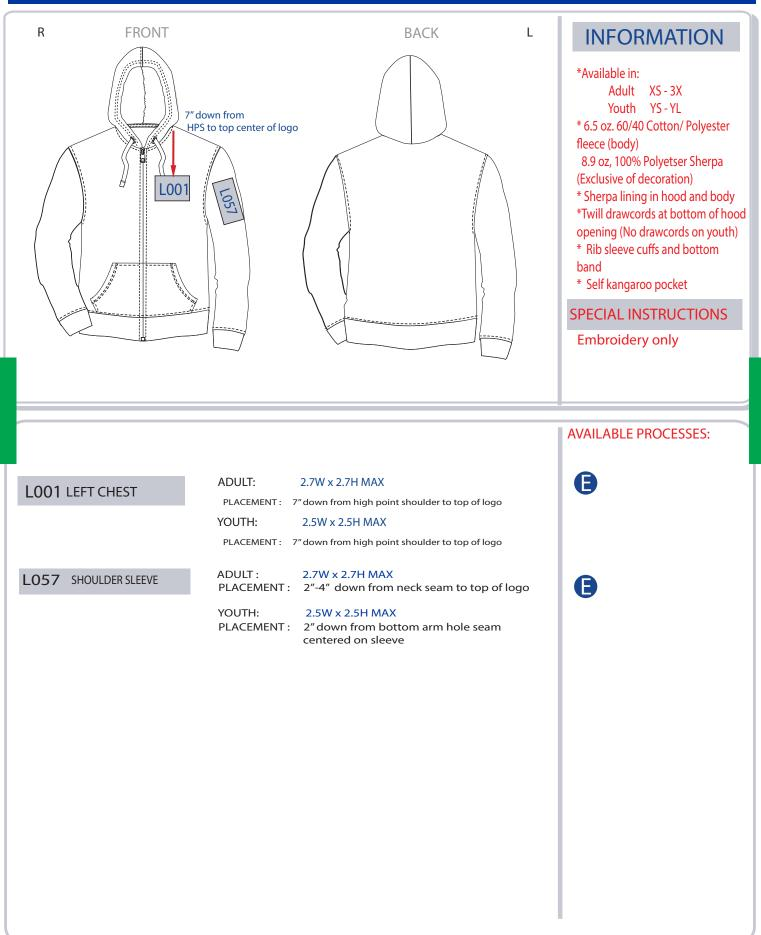
Q15/YQ15

SHERPA HOODIE PULLOVER

R FRONT		INFORMATION *Available in: Adult XS - 3X Youth YS - YL * 7.4 oz. 100% Polyester Double faced Sherpa (Exclusive of decoration) * Twill drawcords (No drawcords on youth) * Rib sleeve cuffs and bottom band * Side seam pockets (The dye process used to produce this garment infuses each with unique character. Please allow for color variations in production) SPECIAL INSTRUCTIONS * Embroidery only
		* Tonal backing used
		AVAILABLE PROCESSES:
L001 LEFT CHEST	ADULT:2.7W x 2.7H MAXPLACEMENT:7" down from high point shoulder to top of logoYOUTH:2.5W x 2.5H MAXPLACEMENT:7" down from high point shoulder to top of logoADULT :2.7W x 2.7H MAXPLACEMENT:2" up from bottom hem to bottom of logoYOUTH:2.5W x 2.5H MAXPLACEMENT:2" up from bottom hem to bottom of logoXOUTH:2.7W x 2.7H MAXPLACEMENT:2" up from bottom hem to bottom of logoYOUTH:2.7W x 2.7H MAXPLACEMENT:2" down from neck seam to top of logoYOUTH:2.5W x 2.5H MAXPLACEMENT:2"-4" down from neck seam to top of logoYOUTH:2.5W x 2.5H MAXPLACEMENT:2" down from bottom arm hole seam centered on sleeve	

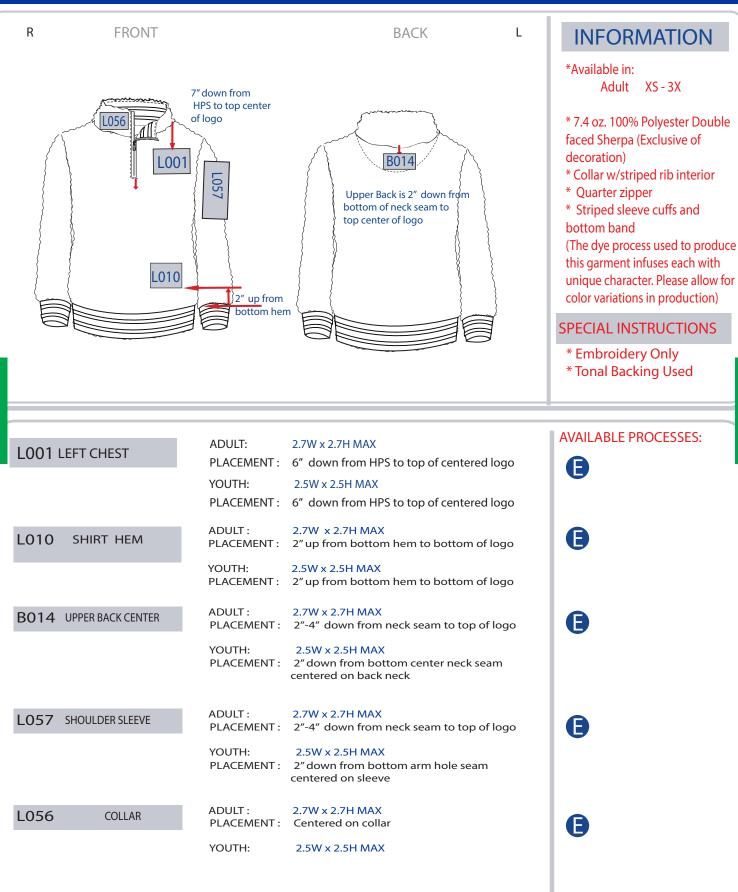
Q19/YQ19

SHERPA LINED FLEECE HOODIE



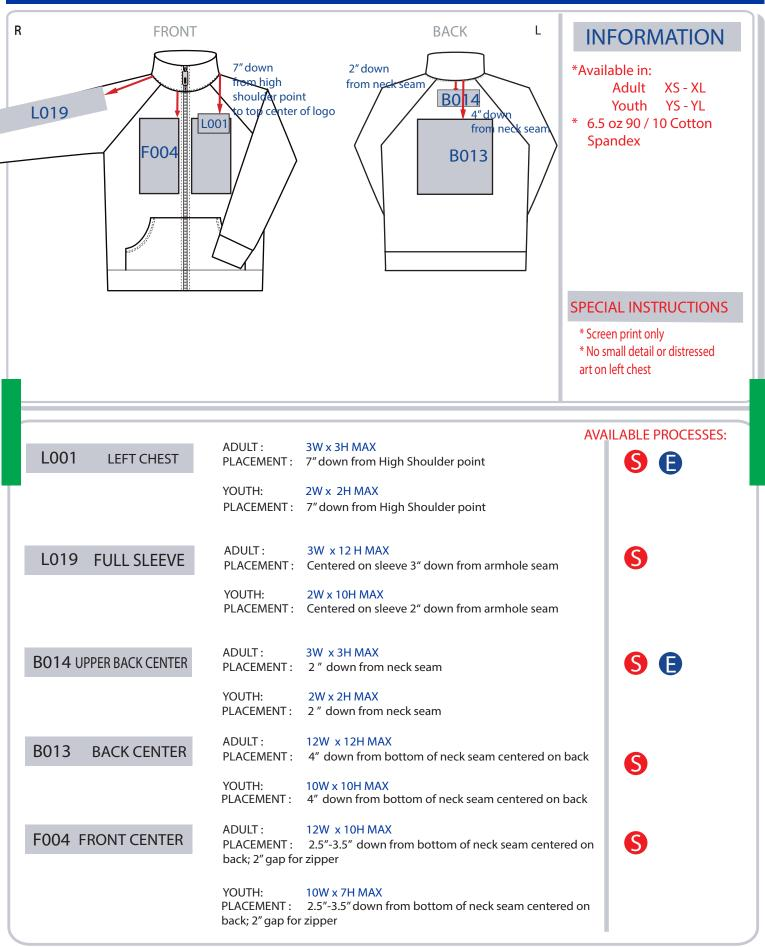
Q20

VARSITY SHERPA



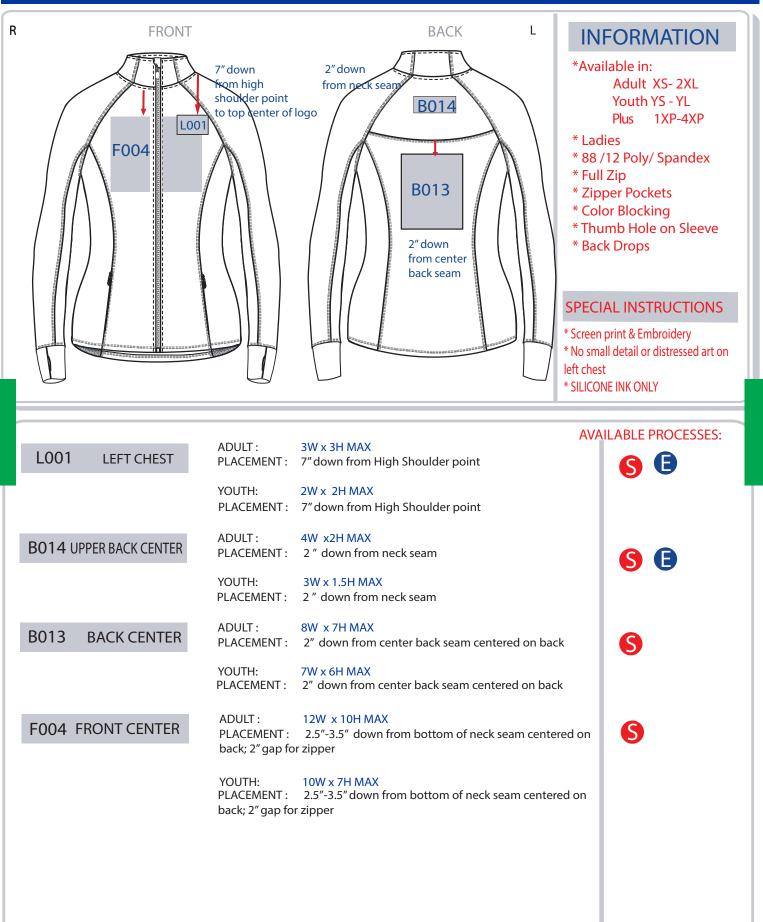
S89 / YS89

PRACTICE JACKET

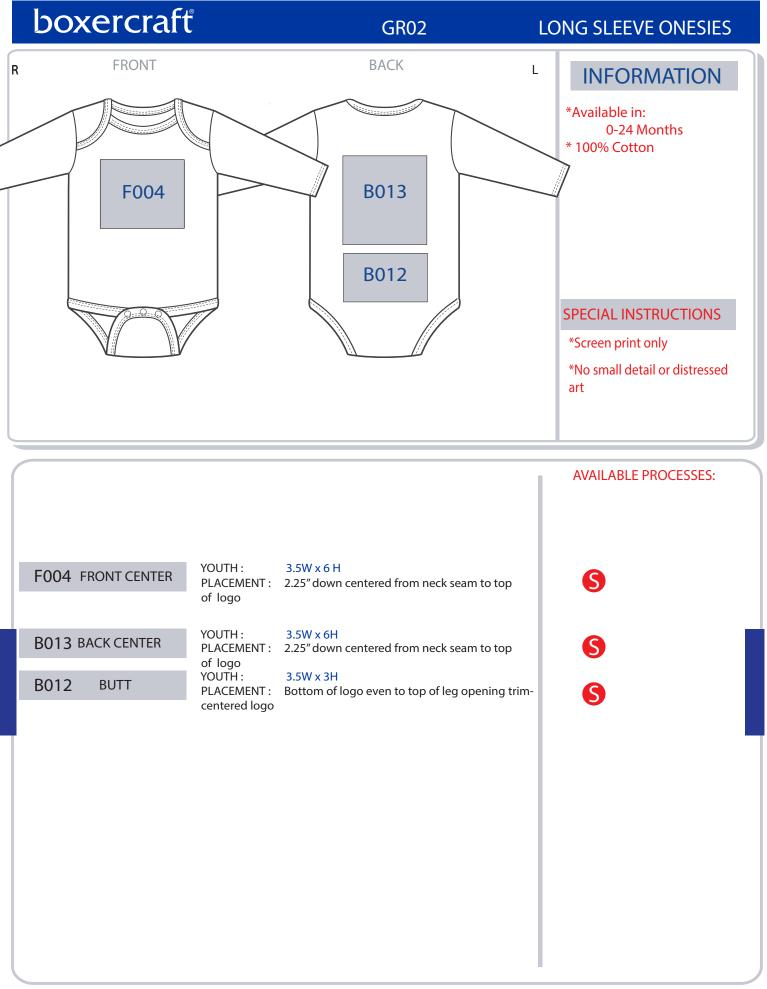



S95 / YS95/PS95

STUDIO JACKET



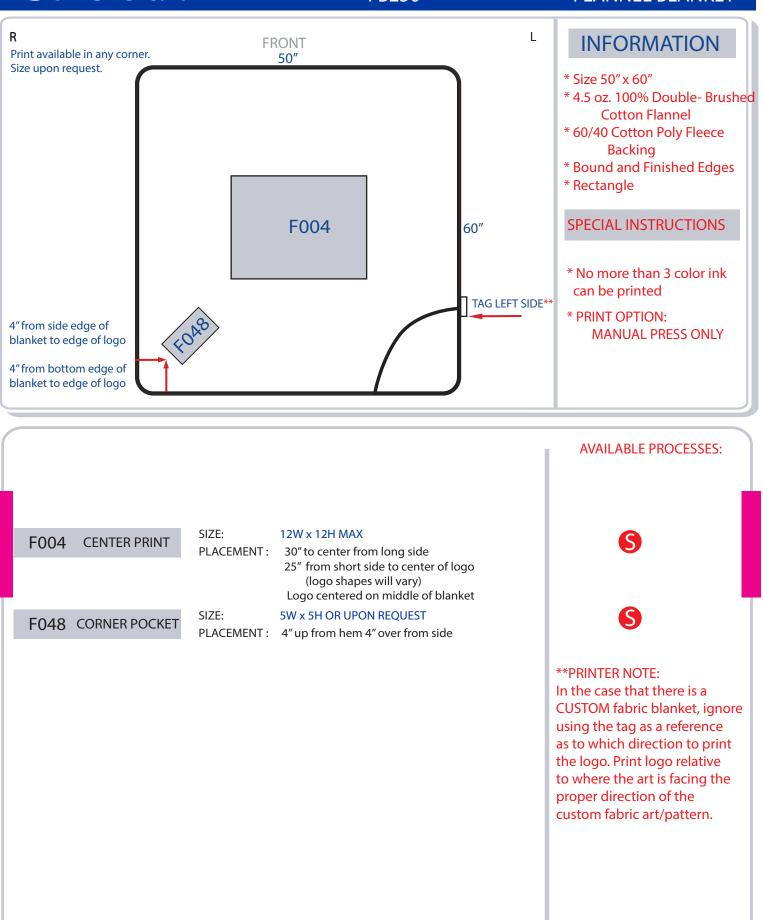
boxercraft	GR01	SHORT SLEEVE ONESIES
R FRONT	BACK	INFORMATION *Available in: 0-24 Months * 100% Cotton
		SPECIAL INSTRUCTIONS *Screen print only *No small detail or distressed art
		AVAILABLE PROCESSES:
F004 FRONT CENTER	YOUTH: 3.5W x 6 H PLACEMENT: 2.25" down centered from neck seam to top of logo	6
B013 BACK CENTER B012 BUTT	YOUTH :3.5W x 6HPLACEMENT :2.25" down centered from neck seam to topof logo3.5W x 3HPLACEMENT :Bottom of logo even to top of leg opening trim-centered logo	S






FB250

FLANNEL BLANKET





U01

POLAR FLEECE UNION SUIT

